

Registered & Corporate Office Redington Limited (Formerly Redington (India) Limited) Block3, Plathin, Redington Tower, Inner Ring Road, Saraswathy Nagar West, 4th Street, Puzhuthivakkam, Chennai -600091

Email: investors@redingtongroup.com CIN: L52599TN1961PLC028758 www.redingtongroup.com

Ph: 044 28460390

May 16, 2023

The National Stock Exchange of India Limited,

Exchange Plaza, Bandra-Kurla Complex, Bandra (E), Mumbai – 400051. **BSE Limited**

Floor 25, Phiroze Jeejeebhoy Towers, Dalal Street, Mumbai — 400 001

Symbol: REDINGTON

Scrip: 532805

Sir/Madam,

Sub: Financial results for the Quarter and Financial Year ended March 31, 2023

This is with reference to our letter dated May 8, 2023, the Board of Directors of the Company, at their meeting held today, have inter alia approved the Audited Standalone Financial Results and Consolidated Financial Results of the Company for the quarter and financial year ended March 31, 2023.

Pursuant to regulation 33 of the SEBI (Listing Obligations and Disclosure Requirements) Regulations, 2015, we enclose herewith the Audited standalone and consolidated financial results for the quarter and financial year ended March 31, 2023, along with the respective audit reports issued by Deloitte Haskins & Sells Chartered Accountants LLP, Statutory Auditors of the Company.

We declare that Deloitte Haskins & Sells Chartered Accountants LLP, Statutory Auditors of the Company, have issued Audit Reports with an unmodified opinion on the financial results.

The financial results will be uploaded on the website of the company https://redingtongroup.com/financial-reports/

The meeting commenced at 10:00 A.M. (IST) and concluded at 3:45 P.M. (IST).

We request you to take the same on record.

Thanking you.

For Redington Limited

M Muthukumarasamy Company Secretary

Encl: a/a



Redington Limited (formerly Redington (India) Limited)

Registered office: Block 3, Plathin, Redington Tower, Inner Ring Road, Saraswathy Nagar West, 4th Street, Puzhuthivakkam, Chennai - 600 091

Website: www.redingtongroup.com

Email: investors@redingtongroup.com CIN: L52599TN1961PLC028758

Board No: +91-44-42243353 Fax No: +91-44-22253799

Statement of Standalone Financial Results for the Quarter and Year Ended March 31, 2023

		ra	

		Quarter Ended		Year E	₹. In Crores
Particulars	March 31, 2023 (Refer note 3)	December 31, 2022 (Unaudited)	March 31, 2022 (Refer note 3)	March 31, 2023 (Audited)	March 31, 2022 (Audited)
Income					
Revenue from operations	9,711.66	9,438.22	7,778.89	35,341.44	27,018.94
Other income (net)	6.91	10.18	11.85	520.70	487,53
Total income	9,718.57	9,448.40	7,790.74	35,862.14	27,506.47
Expenses					
Purchases of traded goods	8,906.12	9,239.12	7,943.30	34,518.31	26,684.44
Changes in inventories of traded goods	394.93	(180.39)	(468.50)	(670.77)	(790,59)
Employee benefits expense	58.72	61.15	46.28	232.47	172.30
Finance costs	38,23	25,42	1.34	77.76	7.20
Depreciation and amortisation expense	6.69	7.39	6.19	26.49	30,15
Other expenses	141.89	105.59	96.24	401.68	298.57
Total expenses	9,546.58	9,258.28	7,624.85	34,585.94	26,402.07
Profit before tax	171.99	190.12	165.89	1,276.20	1,104.40
Tax expense:					
Current tax	42.71	49.39	47.70	203.28	175.91
Deferred tax	4.37	(0,65)	(5.27)	1.04	(6.58)
Profit for the Quarter / Year (A)	124.91	141.38	123.46	1,071.88	935.07
Other comprehensive income					
Items that will not be reclassified to profit or loss					
Remeasurement of defined benefit plan	0.57	0.07	0.89	(0.70)	(2,57)
Income tax relating to item above	(0.14)	(0,02)	(0,22)	0.18	0.65
Net other comprehensive income that will not be reclassified to profit or loss	0.43	0.05	0.67	(0.52)	(1.92)
Items that will be reclassified to profit or loss					
Foreign exchange differences in translating the financial statements of foreign	1			1	
operations	(0.41)	0.68	0,53	2.71	0.75
Income tax relating to item above	(0.12)		0.01	(0.71)	(0.05)
Net other comprehensive income that will be reclassified to profit or loss	(0.53)	0.68	0.54	2.00	0.70
Total other comprehensive income (B)	(0.10)	0.73	1.21	1.48	(1.22)
Total comprehensive income (A+B)	124.81	142.11	124.67	1,073.36	933.85
Paid-up equity share capital (Face Value - ₹ 2/- per share)	156,31	156,31	156,29	156,31	156,29
Other equity as per balance sheet	1			2,950.12	2,392,53
Earnings per Equity Share: (Face Value ₹ 2 per share) (Not annualized for Quarters) Basic (in ₹) Diluted (in ₹)	1.60 1.60	1.81 1.81	1.58 1.58	13.72 13.71	11.98 11.97







Statement of Consolidated Financial Results for the Quarter and Year Ended March 31, 2023

	Quarter Ended			Year Ended	
Particulars	March 31, 2023 (Refer note 3)	December 31, 2022 (Unaudited)	March 31, 2022 (Refer note 3)	March 31, 2023 (Audited)	March 31, 2022 (Audited)
Income					
Revenue from operations	24 242 50	04.074.04	17.001.70		
Other income (net)	21,848.59	21,674,31	17,301,76	79,376 78	62,644.01
Total Income	46.38	40,33	22.68	141,93	87.56
Total income	21,894.97	21,714.64	17,324.44	79,518.71	62,731.57
Expenses					
Purchases of Iraded goods	20,557,12	20,741.23	16,902,26	77,073 02	60,151,63
Changes in inventories of traded goods	26 49	(304.84)	(661,30)	(2,440 19)	(1,296,63
Employee benefits expense	301.64	303.31	237.99	1,168.41	885.66
Finance costs	92 09	88,45	33.08	271.86	115.59
Depreciation and amortisation expense	42 75	39.05	36,59	155.40	141.26
Other expenses	420.19	353.19	332,28	1,456.74	1,111,68
Total expenses	21,440.28	21,220.39	16,880.90	77,685.24	61,109.21
Profit before share of loss of associate and tax	454,69	494.25	443.54	1,833,47	1,622.36
	434,03	434.23	443,34	1,833,41	1,622.36
Share of loss of associate	*	•	•		•
Profit before tax	454.69	494,25	443.54	1,833.47	1,622.36
Tax expense:					
Current lax	116,28	118.23	87.52	408.75	308.53
Deferred tax	10,02	(16.73)	0.45	(14.67)	(1.04
Profit for the Quarter / Year (A)	328.39	392.75	355,57	1,439.39	1,314.87
Other comprehensive income					
Items that will not be reclassified to profit or loss					
Remeasurement of defined benefit plan	11,31	0.17	(6.50)	10.08	(9.67
Income lax relating to item above	(0.19)	(0.05)	(0,29)	0.12	0.51
Net other comprehensive income that will not be reclassified to profit or loss	11.12	0.12	(6.79)	10,20	(9.16
Items that will be reclassified to profit or loss		****	(00)	10,25	(0.11
Foreign exchange differences in translating the financial statements of foreign				11	
operations	(36, 19)	42.37	22.44	234 69	(56,69
Income tax relating to item above	(0,11)	12.0.	0.01	(0,70)	(0.05
Net other comprehensive income that will be reclassified to profit or loss	(36.30)	42.37	22.45	233,99	(56.74
Total other comprehensive income (B)	(25.18)	42.49	15.66	244.19	(65.90
Total comprehensive income (A+B)	303.21	435.24	371.23	4 002 50	4 240 02
Total comprehensive module (A. D)	303.21	430.24	3/1.23	1,683.68	1,248.97
Profit for the Quarter / Year attributable to the :-	l i			1	
Shareholders of the Company	310,10	379.70	347,97	1,392,56	1,279,91
Nan-Controlling Interests	18,29	13.05	7.60	46,83	34.96
Total Comprehensive income for the Quarter / Year attributable to the :-					
Shareholders of the Company	288.99	418,10	381,95	1,646.30	1,299.19
Non-Controlling Interests	14.22	17.14	(10.72)	37.28	(50.22
Paid-up equity share capitat (Face Value - ₹ 2/- per share)	156,31	156,31	156 29	156.31	156.29
Other equity as per balance sheet		,,,,,,,,,,,,,,,,,,,,,,,,,,,,,,,,,,,,,,,		6,771.04	5,628.66
Earnings per Equity Share: (Face Value Skipper share) (Not annualized for					
Quarters)					
Basic (in ₹)	3.97	4.86	4.46	17.82	16.40
Diluted (in ₹)	3.97	4.86	4.45	17.81	16.39





Consolidated Segment wise Revenue, Results, Assets and Liabilities for the Quarter and Year Ended March 31, 2023

₹. In Crores

	Quarter Ended			Year Ended	
Particulars	March 31, 2023 (Refer note 3)	December 31, 2022 (Unaudited)	March 31, 2022 (Refer note 3)	March 31, 2023 (Audited)	March 31, 2022 (Audited)
Segment revenue					
SISA	9,981.57	9,819,26	8,381.92	36,932.41	29,281,19
ROW	11,876,26	11,855.05	8,920.05	42,453.61	33,363.70
Total	21,857.83	21,674.31	17,301,97	79,386.02	62,644.89
Less: Inter segment revenue	9.24	1=3	0.21	9.24	0,88
	21,848.59	21,674.31	17,301.76	79,376.78	62,644.01
Segment results (Profit before finance costs, exceptional item and tax)					
SISA	219.32	237.00	196.94	918.86	742.27
ROW	327.46	345.70	279.68	1,186.47	995.68
Profit before finance costs, exceptional item and tax	546.78	582.70	476.62	2,105.33	1,737.95
Less: Finance costs					
SISA	39.90	27.09	3.35	84.35	14,29
ROW	52,19	61,36	29.73	187.51	101.30
Total finance costs	92.09	88.45	33.08	271.86	115.59
Profit before exceptional item and tax					
SISA	179.42	209.91	193.59	834.51	727.98
ROW	275.27	284.34	249.95	998.96	894.38
Profit before exceptional item and tax	454.69	494.25	443.54	1,833.47	1,622.36

₹. In Crores

Particulars	As at March 31, 2023 (Audited)	As at December 31, 2022 (Unaudited)	As at March 31, 2022 (Audited)
Segment assets			
SISA	9,818.38	10,156.37	8,072.20
ROW	13,347.29	13,527.04	10,200.14
Unallocated	117.54	128.45	143.56
Total	23,283.21	23,811.86	18,415.90
Segment Liabilities			
SISA	6,914.18	7,358.64	5,743.55
ROW	8,853,78	9,251.49	6,389.59
Unallocated	222.08	211.71	175.06
Total	15,990.04	16,821.84	12,308.20

Only

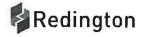
Place : Chennai Date : May 16, 2023



For Redington Limited

S V Krishnan

Whole-time Director and A Global Chief Financial Officer Chennal



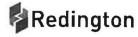
Redington Limited (formerly Redington (India) Limited)

Notes to the Statement of Standalone / Consolidated Financial Results for the Quarter / Financial year ended March 31, 2023

- 1. The above financial results have been reviewed by the Audit Committee on May 15, 2023 and approved by the Board of Directors of Redington Limited (the "Company") at their meeting held on May 16, 2023. The Standalone and Consolidated Financial Results for the year ended March 31, 2023 has been audited and for the Quarter ended March 31, 2023 has been reviewed by statutory auditors.
- 2. The above financial results comprise the financial results of the Company and its subsidiaries (collectively referred to as the 'Group') and the Group's interest in its associate.
- 3. The figures for Quarter ended March 31, 2023, and March 31, 2022 are the balancing figures between the audited figures in respect of the financial year ended March 31, 2023 and March 31, 2022 respectively, and published year to date figures for the 9 months ended December 31, 2022 and December 31, 2021 respectively, which were subjected to limited review by the statutory auditors (Refer Note 4c).
- 4. a. The above financial results have been prepared in accordance with the recognition and measurement principles laid down in Indian Accounting Standard 34 "Interim Financial Reporting" ("Ind AS 34"), prescribed under Section 133 of the Companies Act, 2013 and other accounting principles generally accepted in India and in compliance with Regulation 33 and Regulation 52 read with Regulation 63(2) of the Securities and Exchange Board of India (Listing Obligations and Disclosure Requirements) Regulations, 2015 ("Listing Regulations").
 - b. The figures of the previous periods have been regrouped / reclassified, wherever necessary, to conform to current period's classification.
 - c. The Ind AS financial results of the Group for the Quarter and Nine Months ended December 31, 2021and year ended March 31, 2022 were reviewed / audited by M/s BSR & Co LLP Chartered Accountants, the predecessor auditor who have expressed an unmodified review conclusion/ opinion.
- 5. Disclosure of reportable segments have been made in a manner consistent with internal reporting to the Managing Director who is the Chief Operating Decision Maker ("CODM") for the Group, in line with provisions of Ind AS 108, Operating Segment. During the quarter ended June 30, 2022 the Company had revised the reporting segments as "SISA" (Singapore, India & South Asia) and "ROW" (Rest of the World) (previously reported as "India" and "Overseas"), in line with the revised internal reporting. Accordingly, the previous period figures have been restated to conform to the revised segment presentation.
- 6. During the quarter ended March 31,2023:
 - a. The Company has invested ₹2.50 Cr (25,00,000 Equity shares of ₹10 each) in Redserv Global Solutions Limited ("RGSL"), a wholly owned subsidiary of the Company.
 - b. The Company has invested ₹79.99 Cr (28,88,086 Equity shares of face value ₹10 at a Premium of ₹267 per share) in Proconnect Supply Chain Solutions Limited, a wholly owned subsidiary of the Company.
 - c. RGSL has acquired the India Branch operations of Redington Gulf FZE, a wholly owned step-down subsidiary of the Company.
 - d. The Board of Directors at its meeting held on February 1, 2023, considered, and approved the 'Redington Limited Share Based Employee Benefit Scheme, 2023 for grant of Restricted Stock Units (RSU) to eligible employees of the Group, subject to shareholders' approval.
 - 7. Consequent to the approval of the Board of Directors for transfer of Automated Distribution Centre's (ADC) in Chennai and Kolkata during the year to Proconnect Supply Chain Solutions Limited, a wholly owned subsidiary company, the Company has assessed that the criteria for classification of the above mentioned assets as "held for sale" has been met under Indian Accounting Standard (IND AS) 105, Non-Current Assets Held for Sale and Discontinued Operations and accordingly, such assets are carried at lower of carrying amount or fair value less costs to sell.







Subsequent to the quarter / year ended March 31, 2023, the company transferred ADC (Automated Distribution Centre) at Chennai to Proconnect Supply Chain Solutions Limited, a wholly owned subsidiary of the Company on April 26,2023 for ₹39.50 Cr (Includes Land, Building & other assets).

8. During the current year, the three-year cumulative consumer price index in Turkey exceeded 100%. Consequently, the provisions of Ind AS 29, "Financial Reporting in Hyperinflationary Economies", has been applied with effect from April 1, 2022, in respect of step-down subsidiaries having "Turkish Lira" as functional currency. The impact on the consolidated financial results is not significant.




dington Linning of the Chennal A



9. Statement of Assets & Liabilities

t. In Crores Standalone As at As at As at As at March 31, 2022 Audited March 31, March 31, March 31, Particulars 2023 Audited 2023 Audited Audited ASSETS Non-current assets Property, plant and equipment 152 28 25.81 275.90 147 14 8.12 204.27 Capital work-in progress 8 06 84.79 84,83 Right-of-use-assets 19,51 206 28 B 93 Investment property 46,44 11.37 61.70 Goodwill 85.00 Other intangible assets 10.48 14.56 300.89 284 96 Intangible assets under development 1.78 3.99 0.56 Financial assets Trade receivables 12 15 12,15 Investments in subsidiaries and associate 667,98 22,43 Others financial assets 18 63 0,33 1,66 Deferred lax assels (net) 21.71 23,28 45,3B 38 48 Income lax assets (nel) 105,08 64.03 98 32 72.16 Other non-current assets 65,99 72,93 104,03 101,85 Total non-current assets 1,096,22 1,055.28 1,145.69 1,049.51 Current assets Inventories 2,522,04 1,851_27 7,085,26 4,383.04 Financial assets Investments 34 35 3,860,66 12,030,05 8,675,16 5,589 89 Cash and cash equivalents 185,50 873.18 1,858 85 3 289.54 Other bank balances 2.84 369.76 91,79 4.82 Loans Other financial assets 101,10 38,10 226 89 Other current assets 230.70 185.82 683.01 414 99 Total current assets 8,634.05 45,77 6.811.87 22.137.52 17,359,38 Assets held for sale (Refer Note 7 of SEBI Notes) Total assets 9,776.04 7,867.15 23,283.21 18,415.90 EQUITY AND LIABILITIES Equity Equity share capital 156,31 156,31 156 29 156,29 Other equity
Equity attributable to the shareholders of the Company 5,628 66 5,784.95 2,950 12 2,392.53 6,771.04 2,548.82 6,927.35 3,106.43 Non-controlling interests 365 82 Total equity 3,105,43 2,548.82 7,293.17 6,107.70 Liabilities Non-current liabilities Financial liabilities 50.46 90.14 Lease liabilities 13,32 6,86 120,77 138,25 Trade payables (A) total outstanding dues of micro enterprises and small enterprises (B) total outstanding dues of creditors other than micro enterprises and small enterprises Other financial liabilities 2.88 6 99 2,88 6.99 7,26 155.01 8.47 Provisions 34,72 31,29 176,60 Deferred tax liabilities (nel) 5,52 Total non-current liabilit 44.46 51.60 356,23 406.12 Current liabilities Financial liabilities Borrowings Lease liabilities 3,076,91 542,65 1,641,92 3 38 7.71 72 66 59 72 (A) total outstanding dues of micro emerprises and small enterprises 62.36 12.76 66.06 13.46 (B) total outstanding dues of creditors other than micro enterprises and small enterprises 4,841.15 10,905 05 10,140 74 Other financial liabilities 117.70 95,04 277.78 210,40 Other current liabilities 335,42 243,20 974 15 741,98 3,11 63,60 Provisions 3.66 44.64 26 54 Current tax llabilities (net) Total current Exhibities 6,625.15 5,266.73 15,633.81 11,902.08 Total llabilities 5,669,61 5,318.33 15,990.04 12,308.20 Total equity and liabilities 9,776.04 23,283,21 18,415,90 7,867.15








10. Statement of Cash flow:

Particulars	Stand	Standalone		₹. In Crores
	For the year	For the year	For the year ending	For the year ending
	ending	ending	March 31, 2023	March 31, 2022
	March 31, 2023	March 31, 2022		
A. Cash flow from operating activities				
Profit for the year	1,071 88	935 07	1,439.39	1,314 87
Adjustments for:				
- Income tax expense recognised in profit and loss	204 32	169 33	394,08	307 49
- Depreciation and amortisation expense	26 49	30 15	155 40	141 28
- Finance costs - Interest income	77 76 (0 25)	7 20 (9 58)	271 86 (57 30)	115 59 (42 44)
- Provision no longer required written back	(0 23)	(9.58)	(0.90)	(42.44)
Allowance for impairment of trade receivables and other financial assets (including bad debts written off)	25 55	48 25	73 21	80 70
- Dividend income from subsidiaries	(491 93)	(452 28)	-	
- Income received from short-term investments	(0 89)	(4.73)	(0 89)	(4 73)
- Impact on account of application of Ind AS 29			(30_58)	
- Unrealised exchange gain (net)	(4.20)	(5 16)	(3,82)	(20 34)
- Gain on modification of leases	(0 32)	(0.09)	(0.35)	(0.09)
- Loss on change in fair value of property held for sale				1.16
- Loss on sale of intangable assets (not) - Gain on sale of property, plant and equipment (net)	(149)	(2.84)	(2.00)	0 09
Operating profit before working capital changes	906.92	715,32	2,238.10	1,889.99
			50.00 Sept. 10.00 Sept. 10	
Increase in trade receivables	(1,761.52)	(1,091 60)	(2.949 26)	(1,459 95)
Increase in other assets Increase in inventories	(99.81) (670.77)	(108.46) (790.59)	(368 26) (2,439 48)	(120 37)
(Decrease) / Increase in other liabilities	11037	0 44	363.83	(97 84)
(Decrease) / Increase in Trade payables	(399 35)	2,114.95	208.58	2,338.91
Increase in provisions	3 28	251	47.88	11.45
Cash generated from operations	(1,910.88)	842.57	(2,898,61)	1,265.56
Income taxes paid (net)	(175.96)	(172.47)	(334,91)	(276.36)
Net cash generated from/ (used in) operating activities	(2,086.84)	670.10	(3,233,52)	989.20
B. Cash flow from investing activities				
Payment towards acquisition of property, plant and equipment	(63 27)	(94 05)	(157 02)	(117 75)
Payment towards acquisition of other intangible assets	(177)	(1.54)	(5 05)	(8 08)
Proceeds from sale of property, plant and equipment and other intangible assets	5 11	4.48	13.16	6.77
Interest received	0 25	9 58	55 18	39 90
Dividend income from Subsidiaries	491.93	452.28		*
Income received from short-term investments	0,89	4.73	0.89	4.73
Loans settled by subsidiary		20 00	262	
Purchase of short term investments	•	*	(33.52)	*
Changes in bank deposits not treated as cush and cash equivalents	0,06	(0.01)	301.83	202,91
Bank deposits of Orginal maturity for more than three months (Net)	*	(78.00)	0 07	
Payment of share application money towards subsidiary Acquisition of subsidiary, net of cash and cash equivalents acquired	(82.50)	(28 00)	0.02	(185.00)
Net cash used in investing activities	350,70	367,47	175.56	(56,52)
C. Cash flow from financing activities				
Proceeds from short-term borrowings	15,147.40	9	15,953 06	88 36
Repayment of short-term borrowings	(13,505.48)	(0.83)	(13,505,48)	(184)
Proceeds from long-term borrowings			0,15	33.36
Repayment of long-term borrowings	*		(54.10)	(14 02)
Proceeds from allotment of shares under Stock Appreciation Right Scheme, 2017	0 02	0.32	0.02	0.32
Dividends paid	(515.77)	(453.07)	(515 77)	(453 07)
Dividend paid by step-down subsidiary to non-controlling shareholders	(7) 20:		(6.35)	(7 63)
Finance costs paid Payment of lease liabilities	(71 28)	(5.51) (8.75)	(263 75) (79 14)	(108 81) (67.78)
ASS (G) CPR NO 1 Y A CO D N	1,048.46			
Net cash used in /(generated from) financing activities		(467.84)	1,528.64	(476,11)
Net increase in cash and cash equivalents Cash and cash equivalents at the beginning of the year	(687,68) 873,18	569.73 303 45	(1,529.32) 3,271.38	456.57 2,925.26
Effect of exchange differences on restatement of foreign currency cash and cash equivalents	-	_	67.10	(110.45)
Cash and cash equivalents at the end of the year	185.50	873,18	1,809,16	3,271.38
Reconciliation of Cash and cash equivalents with the Balance Sheet				
Cash and cash equivalents at the end of the period as per Balance Sheet	185 50	873 18	1,858 85	3,289 54
Less: Bank overdrafts and each credit facilities used for each management purposes			49_69	18.16
Cash and cash equivalents at the end of the period	185,50	873.18	1.809.16	3,271.38







11. The Company has listed its commercial papers in the bourses of BSE and pursuant to such listing, below are the details computed based on standalone financial information of Redington Limited pursuant to Regulation 52(4) of the Listing Regulations:

Particulars	Quarter ended March 31, 2023 (Audited)	Quarter ended March 31, 2022 (Audited)	Year ended March 31, 2023 (Audited)	Year ended March 31, 2022 (Audited)
Debt service coverage ratio (no. of times) [refer note (a)]	5.50	124.80	11.09	91.57
Interest service coverage ratio (no. of times) [refer note (b)]*	5. 54	1509.09	11.24	(475.00)
Debt equity ratio ** (no. of times) [refer note (c)]	0.62	(0.47)	0.62	(0.47)
Net worth [refer note (d)] (₹ in crores)	3,106.43	2548.82	3,106.43	2,548,82
Outstanding redeemable preference shares	ž.	-	*	
Capital redemption reserve/ debenture redemption reserves (₹ in crores)	-		•	
Earnings per share (EPS)				
(a) Basic EPS (₹)	1.60	1.58	13.72	11.98
(b) Diluted EPS (₹)	1.60	1.58	13.71	11.97
Net profit after tax (₹ in crores)	124.91	123.46	1,071.88	935.07
PAT excluding dividend income (₹ in crores)	124.91	123.46	579.95	482.79
Current ratio (no. of times) [refer note (e)]	1.30	1.29	1.30	1.29
Current liability ratio (no. of times) [refer note (f)]	0.99	0.99	0.99	0.99
Long term debt to working capital (no. of times) [refer note (g)]	*	•	•	
Bad debts to Accounts receivable ratio (no. of times) [refer note (h)]		۸	۸	0.01
Fotal debts to Total assets ratio (no. of times) refer note (i)]	0.17	۸	0.17	۸
Debtors turnover (no. of times) [refer note (j)]	7.12	8.64	7.47	8.10
nventory turnover (no. of times)	13.87	18.54	15.48	17,78
Operating margin (%) [refer note (I)]	2.16%	2.15%	2.44%	2.44%
Net Profit margin (%) refer note (m)]	1.29%	1.59%	1.64%	1.79%

^Represents value less than 0.01.







Formulae for calculation of ratios are as follows:

- (a) Debt service coverage ratio = (Profit/(loss) before tax Dividend income + Interest expenses) / (Interest expenses + Repayment of Long-term loans during the year) For the purpose of calculation, loans having original maturity of more than 360 days are considered as Long-term loans.
- (b) Interest service coverage ratio* = (Profit/(loss) from ordinary activities before tax Dividend income + Interest expenses – Interest income earned on surplus funds) / (Interest expenses – Interest income earned on surplus funds).
- (c) Debt equity ratio** = (Total debt Cash and cash equivalents Short term investments) / (Total equity Investments in subsidiaries)
- (d) Net worth = Equity share capital + Other equity
- (e) Current ratio = Current assets / Current liabilities
- (f) Current liabilities ratio = Current liabilities / Total liabilities
- (g) Long term debt to Working capital = Long term borrowings (including current portion of long-term borrowings) / Working capital Working capital = Current assets (excluding Assets classified as held for sale) - Current liabilities (excluding current maturities of long term debt, interest accrued on borrowings).
- (h) Bad debts to Accounts receivable ratio = Bad debts / Trade receivables
- (i) Total debts to Total assets ratio = (Non-current borrowings + Current borrowings) / Total assets
- (j) Debtors turnover ratio (number of times) (annualized) = Revenue from operations / Average Trade receivables
- (k) Inventory turnover ratio (number of times) (annualized) = (Purchases of traded goods + Changes in inventories of traded goods) / Average Inventories
- (I) Operating margin (%) = (Profit before tax + Finance costs Dividend income) / Revenue from operations
- (m) Net profit margin (%) = Net profit after tax excluding dividend income / Revenue from operations
- * Since interest income has been obtained from surplus funds, the same has been adjusted with interest expense for interest service coverage ratio computation.
- ** Debt equity ratio negative means excess Cash and cash equivalents over Total debt.
- 12. The Standalone and Consolidated financial results of the Company for the Quarter / Year Ended March 31, 2023, have been filed with the National Stock Exchange of India Limited (NSE) and BSE Limited (BSE) and are available in Company's website www.redingtongroup.com.

Place : Chennai Date :May 16, 2023

HASKINS

Whole-time Director and Global Chief Financial Officen

S V Krishnan

For Redington Limited

Ma

Chartered Accountants ASV Ramana Tower 52, Venkatnarayana Road T. Nagar Chennai-600 017 Tamii Nadu, India

Tel: +91 44 6688 5000

INDEPENDENT AUDITOR'S REPORT ON AUDIT OF ANNUAL STANDALONE FINANCIAL RESULTS AND REVIEW OF QUARTERLY FINANCIAL RESULTS

TO THE BOARD OF DIRECTORS OF REDINGTON LIMITED (Formerly known as REDINGTON (INDIA) LIMITED)

Opinion and Conclusion

We have (a) audited the Standalone Financial Results for the year ended March 31, 2023 and (b) reviewed the Standalone Financial Results for the quarter ended March 31, 2023 (refer 'Other Matters' section below), which were subject to limited review by us, both included in the accompanying "Statement of Standalone Financial Results for the Quarter and Year Ended March 31, 2023" (the "Statement") of Redington Limited (the "Company") (formerly known as Redington (India) Limited), [which includes branch located at Singapore] being submitted by the Company pursuant to the requirements of Regulation 33 and Regulation 52 of the SEBI (Listing Obligations and Disclosure Requirements) Regulations, 2015, as amended (the "Listing Regulations").

(a) Opinion on Annual Standalone Financial Results

In our opinion and to the best of our information and according to the explanations given to us, the Standalone Financial Results for the year ended March 31, 2023:

- i. is presented in accordance with the requirements of Regulation 33 and Regulation 52 of the SEBI (Listing Obligations and Disclosure Requirements) Regulations, 2015, as amended; and
- ii. gives a true and fair view in conformity with the recognition and measurement principles laid down in the Indian Accounting Standards and other accounting principles generally accepted in India of the net profit and total comprehensive income and other financial information of the Company for the year then ended.

(b) Conclusion on Standalone Financial Results for the guarter ended March 31, 2023

With respect to the Standalone Financial Results for the quarter ended March 31, 2023, based on our review conducted as stated in paragraph (b) of Auditor's Responsibilities section below, nothing has come to our attention that causes us to believe that the Statement of Standalone Financial Results for the quarter ended March 31, 2023, prepared in accordance with the recognition and measurement principles laid down in the Indian Accounting Standards and other accounting principles generally accepted in India, has not disclosed the information required to be disclosed in terms of Regulation 33 and Regulation 52 of the SEBI (Listing Obligations and Disclosure Requirements) Regulations, 2015, as amended, including the manner in which it is to be disclosed, or that it contains any material misstatement.

Basis for Opinion on the Audited Standalone Financial Results for the year ended March 31, 2023

We conducted our audit in accordance with the Standards on Auditing ("SAs") specified under Section 143(10) of the Companies Act, 2013 (the "Act"). Our responsibilities under those Standards are further described in paragraph (a) of Auditor's Responsibilities section below. We are independent of the Company in accordance with the Code of Ethics issued by the Institute of Chartered Accountants of India (the "ICAI") together with the ethical requirements that are relevant to our audit of the Standalone Financial Results for the year ended March 31, 2023 under the provisions of the Act and the Rules thereunder, and we have fulfilled our other ethical responsibilities in accordance with these requirements and the ICAI's Code of Ethics. We believe that the audit evidence obtained by us, is sufficient and appropriate to provide a basis for our audit opinion.



Management's Responsibilities for the Statement

This Statement which includes the Standalone Financial Results is the responsibility of the Company's Board of Directors and has been approved by them for the issuance. The Standalone Financial Results for the year ended March 31, 2023, has been compiled from the related audited standalone financial statements. This responsibility includes the preparation and presentation of the Standalone Financial Results for the quarter and year ended March 31, 2023 that give a true and fair view of the net profit and other comprehensive income and other financial information in accordance with the recognition and measurement principles laid down in the Indian Accounting Standards prescribed under Section 133 of the Act read with relevant rules issued thereunder and other accounting principles generally accepted in India and in compliance with Regulation 33 and Regulation 52 of the Listing Regulations. This responsibility also includes maintenance of adequate accounting records in accordance with the provisions of the Act for safeguarding the assets of the Company and for preventing and detecting frauds and other irregularities; selection and application of appropriate accounting policies; making judgments and estimates that are reasonable and prudent; and the design, implementation and maintenance of adequate internal financial controls that were operating effectively for ensuring the accuracy and completeness of the accounting records, relevant to the preparation and presentation of the Standalone Financial Results that give a true and fair view and is free from material misstatement, whether due to fraud or error.

In preparing the Standalone Financial Results, the Board of Directors are responsible for assessing the Company's ability, to continue as a going concern, disclosing, as applicable, matters related to going concern and using the going concern basis of accounting unless the Board of Directors either intends to liquidate the Company or to cease operations, or has no realistic alternative but to do so.

The Board of Directors are also responsible for overseeing the financial reporting process of the Company.

Auditor's Responsibilities

(a) Audit of the Standalone Financial Results for the year ended March 31, 2023

Our objectives are to obtain reasonable assurance about whether the Standalone Financial Results for the year ended March 31, 2023 as a whole is free from material misstatement, whether due to fraud or error, and to issue an auditor's report that includes our opinion. Reasonable assurance is a high level of assurance, but is not a guarantee that an audit conducted in accordance with SAs will always detect a material misstatement when it exists. Misstatements can arise from fraud or error and are considered material if, individually or in the aggregate, they could reasonably be expected to influence the economic decisions of users taken on the basis of this Standalone Financial Results.

As part of an audit in accordance with SAs, we exercise professional judgment and maintain professional skepticism throughout the audit. We also:

- Identify and assess the risks of material misstatement of the Annual Standalone Financial Results,
 whether due to fraud or error, design and perform audit procedures responsive to those risks, and
 obtain audit evidence that is sufficient and appropriate to provide a basis for our opinion. The risk of
 not detecting a material misstatement resulting from fraud is higher than for one resulting from
 error, as fraud may involve collusion, forgery, intentional omissions, misrepresentations, or the
 override of internal control.
- Obtain an understanding of internal control relevant to the audit in order to design audit procedures
 that are appropriate in the circumstances, but not for the purpose of expressing an opinion on the
 effectiveness of the Company's internal control.
- Evaluate the appropriateness of accounting policies used and the reasonableness of accounting estimates made by the Board of Directors.

- Evaluate the appropriateness and reasonableness of disclosures made by the Board of Directors in terms of the requirements specified under Regulation 33 and Regulation 52 of the Listing Regulations.
- Conclude on the appropriateness of the Board of Directors' use of the going concern basis of accounting and, based on the audit evidence obtained, whether a material uncertainty exists related to events or conditions that may cast significant doubt on the ability of the Company to continue as a going concern. If we conclude that a material uncertainty exists, we are required to draw attention in our auditor's report to the related disclosures in the Statement or, if such disclosures are inadequate, to modify our opinion. Our conclusions are based on the audit evidence obtained up to the date of our auditor's report. However, future events or conditions may cause the Company to cease to continue as a going concern.
- Evaluate the overall presentation, structure and content of the Annual Standalone Financial Results, including the disclosures, and whether the Annual Standalone Financial Results represent the underlying transactions and events in a manner that achieves fair presentation.
- Perform procedures in accordance with the circular issued by the SEBI under Regulation 33(8) of the Listing Regulations to the extent applicable.
- Obtain sufficient appropriate audit evidence regarding the Annual Standalone Financial Results of
 the Company and its branch to express an opinion on the Annual Standalone Financial Results. We
 are responsible for the direction, supervision and performance of the audit of financial information
 of such entities or business activities included in the Annual Standalone Financial Results of which
 we are the independent auditors.

Materiality is the magnitude of misstatements in the Annual Standalone Financial Results that, individually or in aggregate, makes it probable that the economic decisions of a reasonably knowledgeable user of the Annual Standalone Financial Results may be influenced. We consider quantitative materiality and qualitative factors in (i) planning the scope of our audit work and in evaluating the results of our work; and (ii) to evaluate the effect of any identified misstatements in the Annual Standalone Financial Results.

We communicate with those charged with governance regarding, among other matters, the planned scope and timing of the audit and significant audit findings including any significant deficiencies in internal control that we identify during our audit.

We also provide those charged with governance with a statement that we have complied with relevant ethical requirements regarding independence, and to communicate with them all relationships and other matters that may reasonably be thought to bear on our independence, and where applicable, related safeguards.

(b) Review of the Standalone Financial Results for the quarter ended March 31, 2023

We conducted our review of the Standalone Financial Results for the quarter ended March 31, 2023, in accordance with the Standard on Review Engagements ("SRE") 2410 'Review of Interim Financial Information Performed by the Independent Auditor of the Entity', issued by the ICAI. A review of interim financial information consists of making inquiries, primarily of the Company's personnel responsible for financial and accounting matters, and applying analytical and other review procedures. A review is substantially less in scope than an audit conducted in accordance with SAs specified under section 143(10) of the Act and consequently does not enable us to obtain assurance that we would become aware of all significant matters that might be identified in an audit. Accordingly, we do not express an audit opinion.



Other Matters

- As stated in Note 3 of the Statement, the figures for the corresponding quarter ended March 31, 2022 are
 the balancing figures between the annual audited figures for the year then ended and the published year
 to date figures for the 9 months period ended December 31, 2021. The predecessor auditors have not
 issued a separate limited review report on the results and figures for the quarter ended March 31, 2022.
 Our report on the Statement is not modified in respect of this matter.
- The Statement includes the results for the Quarter ended March 31, 2023, being the balancing figure between audited figures in respect of the full financial year and the published year to date figures up to the third quarter of the current financial year which were subject to limited review by us. Our report is not modified in respect of this matter.

For Deloitte Haskins & Sells

Chartered Accountants (Firm's Registration No. 008072S)

Ananthi Amarnath

Partner

(Membership No. 209252) UDIN:23209252BGXMKC2644

Place: Chennai Date: May 16, 2023



Chartered Accountants ASV N Ramana Tower 52, Venkatnarayana Road T. Nagar Chennai - 600 017 Tamil Nadu, India

Tel: +91 44 6688 5000 Fax: +91 44 6688 5050

INDEPENDENT AUDITOR'S REPORT ON AUDIT OF ANNUAL CONSOLIDATED FINANCIAL RESULTS AND REVIEW OF QUARTERLY FINANCIAL RESULTS

TO THE BOARD OF DIRECTORS OF REDINGTON LIMITED (Formerly known as REDINGTON (INDIA) LIMITED)

Opinion and Conclusion

We have (a) audited the Consolidated Financial Results for the year ended March 31, 2023 and (b) reviewed the Consolidated Financial Results for the quarter ended March 31, 2023 (refer 'Other Matters' section below), which were subject to limited review by us, both included in the accompanying "Statement of Consolidated Financial Results for the Quarter and Year Ended March 31, 2023" (the "Statement") of Redington Limited (the "Parent") (formerly known as Redington (India) Limited) [which includes the branch of the Group located at Singapore] and its subsidiaries (the Parent and its subsidiaries together referred to as the "Group"), and its share of the net loss after tax and total comprehensive loss of its associate for the quarter and year ended March 31, 2023, being submitted by the Parent pursuant to the requirements of Regulation 33 and Regulation 52 of the SEBI (Listing Obligations and Disclosure Requirements) Regulations, 2015, as amended (the "Listing Regulations").

(a) Opinion on Annual Consolidated Financial Results

In our opinion and to the best of our information and according to the explanations given to us, and based on the consideration of the audit reports of the other auditor on separate financial results of the subsidiaries and associate referred to in Other Matters section below, the Consolidated Financial Results for the year ended March 31, 2023:

- (i) includes the results of the entities as listed in Annexure I enclosed herewith;
- (ii) is presented in accordance with the requirements of Regulation 33 and Regulation 52 of the SEBI (Listing Obligations and Disclosure Requirements) Regulations, 2015, as amended; and
- (iii) gives a true and fair view in conformity with the recognition and measurement principles laid down in the Indian Accounting Standards and other accounting principles generally accepted in India of the consolidated net profit and consolidated total comprehensive income and other financial information of the Group for the year ended March 31, 2023.

(b) Conclusion on Consolidated Financial Results for the quarter ended March 31, 2023

With respect to the Consolidated Financial Results for the quarter ended March 31, 2023, based on our review conducted and procedures performed as stated in paragraph (b) of Auditor's Responsibilities section below, nothing has come to our attention that causes us to believe that the Consolidated Financial Results for the quarter ended March 31, 2023, prepared in accordance with the recognition and measurement principles laid down in the Indian Accounting Standards and other accounting principles generally accepted in India, has not disclosed the information required to be disclosed in terms of Regulation 33 and Regulation 52 of the SEBI (Listing Obligations and Disclosure Requirements) Regulations, 2015, as amended, including the manner in which it is to be disclosed, or that it contains any material misstatement.



Basis for Opinion on the Audited Consolidated Financial Results for the year ended March 31, 2023

We conducted our audit in accordance with the Standards on Auditing ("SAs") specified under Section 143(10) of the Companies Act, 2013 (the "Act"). Our responsibilities under those Standards are further described in paragraph (a) of Auditor's Responsibilities section below. We are independent of the Group and its associate in accordance with the Code of Ethics issued by the Institute of Chartered Accountants of India (the "ICAI") together with the ethical requirements that are relevant to our audit of the Consolidated Financial Results for the year ended March 31, 2023 under the provisions of the Act and the Rules thereunder, and we have fulfilled our other ethical responsibilities in accordance with these requirements and the ICAI's Code of Ethics. We believe that the audit evidence obtained by us and the audit evidence obtained by other auditor in terms of their reports referred to in Other Matters section below, is sufficient and appropriate to provide a basis for our audit opinion.

Management's Responsibilities for the Statement

This Statement, which includes the Consolidated Financial Results is the responsibility of the Parent's Board of Directors and has been approved by them for the issuance. The Consolidated Financial Results for the year ended March 31, 2023, has been compiled from the related audited consolidated financial statements. This responsibility includes the preparation and presentation of the Consolidated Financial Results for the quarter and year ended March 31, 2023 that give a true and fair view of the consolidated net profit and consolidated other comprehensive income and other financial information of the Group including its associate in accordance with the recognition and measurement principles laid down in the Indian Accounting Standards, prescribed under Section 133 of the Act, read with relevant rules issued thereunder and other accounting principles generally accepted in India and in compliance with Regulation 33 and Regulation 52 of the Listing Regulations.

The respective Board of Directors of the companies included in the Group and of its associate are responsible for maintenance of adequate accounting records in accordance with the provisions of the Act for safeguarding the assets of the Group and its associate and for preventing and detecting frauds and other irregularities; selection and application of appropriate accounting policies; making judgments and estimates that are reasonable and prudent; and the design, implementation and maintenance of adequate internal financial controls, that were operating effectively for ensuring the accuracy and completeness of the accounting records, relevant to the preparation and presentation of the respective financial results that give a true and fair view and are free from material misstatement, whether due to fraud or error, which have been used for the purpose of preparation of this Consolidated Financial Results by the Directors of the Parent, as aforesaid.

In preparing the Consolidated Financial Results, the respective Board of Directors of the companies included in the Group and of its associate are responsible for assessing the ability of the respective entities to continue as a going concern, disclosing, as applicable, matters related to going concern and using the going concern basis of accounting unless the respective Board of Directors either intends to liquidate their respective entities or to cease operations, or has no realistic alternative but to do so.

The respective Board of Directors of the companies included in the Group and of its associate are responsible for overseeing the financial reporting process of the Group and of its associate.



Auditor's Responsibilities

(a) Audit of the Consolidated Financial Results for the year ended March 31, 2023

Our objectives are to obtain reasonable assurance about whether the Consolidated Financial Results for the year ended March 31, 2023 as a whole are free from material misstatement, whether due to fraud or error, and to issue an auditor's report that includes our opinion. Reasonable assurance is a high level of assurance, but is not a guarantee that an audit conducted in accordance with SAs will always detect a material misstatement when it exists. Misstatements can arise from fraud or error and are considered material if, individually or in the aggregate, they could reasonably be expected to influence the economic decisions of users taken on the basis of this Consolidated Financial Results.

As part of an audit in accordance with SAs, we exercise professional judgment and maintain professional skepticism throughout the audit. We also:

- Identify and assess the risks of material misstatement of the Annual Consolidated Financial
 Results, whether due to fraud or error, design and perform audit procedures responsive to those
 risks, and obtain audit evidence that is sufficient and appropriate to provide a basis for our
 opinion. The risk of not detecting a material misstatement resulting from fraud is higher than for
 one resulting from error, as fraud may involve collusion, forgery, intentional omissions,
 misrepresentations, or the override of internal control.
- Obtain an understanding of internal control relevant to the audit in order to design audit
 procedures that are appropriate in the circumstances, but not for the purpose of expressing an
 opinion on the effectiveness of such controls.
- Evaluate the appropriateness of accounting policies used and the reasonableness of accounting estimates made by the Board of Directors.
- Evaluate the appropriateness and reasonableness of disclosures made by the Board of Directors in terms of the requirements specified under Regulation 33 and Regulation 52 of the Listing Regulations.
- Conclude on the appropriateness of the Board of Directors' use of the going concern basis of accounting and, based on the audit evidence obtained, whether a material uncertainty exists related to events or conditions that may cast significant doubt on the ability of the Group and its associate to continue as a going concern. If we conclude that a material uncertainty exists, we are required to draw attention in our auditor's report to the related disclosures in the Consolidated Financial Results or, if such disclosures are inadequate, to modify our opinion. Our conclusions are based on the audit evidence obtained up to the date of our auditor's report. However, future events or conditions may cause the Group and its associate to cease to continue as a going concern.
- Evaluate the overall presentation, structure and content of the Annual Consolidated Financial Results, including the disclosures, and whether the Annual Consolidated Financial Results represent the underlying transactions and events in a manner that achieves fair presentation.
- Perform procedures in accordance with the circular issued by the SEBI under Regulation 33(8) of the Listing Regulations to the extent applicable.
- Obtain sufficient appropriate audit evidence regarding the Annual Financial Information of the branch, entities within the Group and its associate to express an opinion on the Annual Consolidated Financial Results. We are responsible for the direction, supervision and performance of the audit of financial information of such branch or entities included in the Annual Consolidated Financial Results of which we are the independent auditors. For the entities included in the Annual Consolidated Financial Results, which have been audited by the other auditor, such other auditor remain responsible for the direction, supervision and performance of the audits carried out by them. We remain solely responsible for our audit opinion.



Materiality is the magnitude of misstatements in the Annual Consolidated Financial Results that, individually or in aggregate, makes it probable that the economic decisions of a reasonably knowledgeable user of the Annual Consolidated Financial Results may be influenced. We consider quantitative materiality and qualitative factors in (i) planning the scope of our audit work and in evaluating the results of our work; and (ii) to evaluate the effect of any identified misstatements in the Annual Consolidated Financial Results.

We communicate with those charged with governance of the Parent and such other entities included in the Consolidated Financial Results of which we are the independent auditors regarding, among other matters, the planned scope and timing of the audit and significant audit findings including any significant deficiencies in internal control that we identify during our audit.

We also provide those charged with governance with a statement that we have complied with relevant ethical requirements regarding independence, and to communicate with them all relationships and other matters that may reasonably be thought to bear on our independence, and where applicable, related safeguards.

(b) Review of the Consolidated Financial Results for the quarter ended March 31, 2023

We conducted our review of the Consolidated Financial Results for the quarter ended March 31, 2023 in accordance with the Standard on Review Engagements (SRE) 2410 'Review of Interim Financial Information Performed by the Independent Auditor of the Entity', issued by the ICAI. A review of interim financial information consists of making inquiries, primarily of the Company's personnel responsible for financial and accounting matters, and applying analytical and other review procedures. A review is substantially less in scope than an audit conducted in accordance with SAs specified under section 143(10) of the Act and consequently does not enable us to obtain assurance that we would become aware of all significant matters that might be identified in an audit. Accordingly, we do not express an audit opinion.

The Statement includes the results of the entities as listed under paragraph (a)(i) of Opinion and Conclusion section above.

As part of our annual audit, we also performed procedures in accordance with the circular issued by the SEBI under Regulation 33(8) of the SEBI (Listing Obligations and Disclosure Requirements) Regulations, 2015, as amended, to the extent applicable.

Other Matters

- As stated in Note 3 of the Statement, the figures for the corresponding quarter ended March 31, 2022 are
 the balancing figures between the annual audited figures for the year then ended and the published year
 to date figures for the 9 months period ended December 31, 2021. The predecessor auditors have not
 issued a separate limited review report on the results and figures for the quarter ended March 31, 2022.
 Our report on the Statement is not modified in respect of this matter.
- The Statement includes the results for the Quarter ended March 31, 2023 being the balancing figure between audited figures in respect of the full financial year and the published year to date figures up to the third quarter of the current financial year which were subject to limited review by us. Our report is not modified in respect of this matter.



• We did not audit the financial information of one overseas subsidiary (which includes the financial information of its step-down subsidiaries) and one other step-down subsidiary included in the consolidated financial results, whose financial information reflect total assets of Rs. 13,454.20 crores as at March 31, 2023 and total revenues of Rs. 42,793.38 crores for the year ended March 31, 2023, total net profit after tax of Rs. 838.88 crores for the year ended March 31, 2023 and total comprehensive income of Rs. 758.06 crores for the year ended March 31, 2023 and net cash outflows of Rs. 777.69 crores for the year ended March 31, 2023, as considered in the Statement. The consolidated financial results also includes the Group's share of loss after tax of Rs. Nil for year ended March 31, 2023 and total comprehensive loss of Rs. Nil for the year ended March 31, 2023, as considered in the Statement, in respect of one associate (including its subsidiary), whose financial statements have not been audited by us. These financial information / statements have been audited, by other auditors whose reports have been furnished to us by the Management and our opinion and conclusion on the Statement, in so far as it relates to the amounts and disclosures included in respect of the subsidiary (including its step-down subsidiaries), one other step-down subsidiary and associate (including its subsidiary), is based solely on the reports of the other auditors and the procedures performed by us as stated under Auditor's Responsibilities section above.

Our report on the Statement is not modified in respect of the above matters with respect to our reliance on the work done and the reports of the other auditors.

For Deloitte Haskins & Sells Chartered Accountants (Firm's Registration No. 008072S)

Ananthi Amarnath

Partner

(Membership No. 209252)

(UDIN: 23209252BGXMKD2987)

Place: Chennai Date: May 16, 2023



Annexure I

The consolidated financial results include results of the following entities:

Sl.No	Name of Entities	Relationship
1	Redington Limited (formerly known as Redington (India) Limited	Parent
2	Redington International Mauritius Limited, Mauritius	Direct Subsidiary
3	Redington Distribution Pte Ltd, Singapore	Direct Subsidiary
4	ProConnect Supply Chain Solutions Limited, India	Direct Subsidiary
5	Redserv Global Solutions Limited, India	Direct Subsidiary
6	ProConnect Holdings Limited	Step-Down Subsidiary
7	Redserv Business Solutions Private Limited, India	Step-Down Subsidiary
8	Redington SL Private Limited, Sri Lanka	Step-Down Subsidiary
9	Redington Bangladesh Limited, Bangladesh	Step-Down Subsidiary
10	Redington Gulf FZE (RGF), Dubai, UAE	Step-Down Subsidiary
11	Redington Turkey Holdings SARL, Grand Duchy of Luxembourg	Step-Down Subsidiary
12	Arena International FZE, Dubai, UAE	Step-Down Subsidiary
13	Proconnect Supply Chain Logistics LLC , Dubai, UAE	Step-Down Subsidiary
14	Arena Bilgisayar Sanayi Ve Ticaret AS, Turkey	Step-Down Subsidiary
15	Redington Kenya Limited, Kenya	Step-Down Subsidiary
16	Redington Gulf & Co LLC, Oman	Step-Down Subsidiary
17	Cadensworth FZE, Dubai, UAE	Step-Down Subsidiary
18	Redington Egypt Ltd (Limited Liability Company), Egypt	Step-Down Subsidiary
	Redington South Africa (Pty) Ltd, South Africa (formerly known as	Step-Down Subsidiary
19	Ensure IT services (Pty) Ltd)	
20	Ensure Services Arabia LLC, Kingdom of Saudi Arabia	Step-Down Subsidiary
21	Redington Middle East LLC, Dubai, UAE	Step-Down Subsidiary
22	Ensure Services Bahrain SPC, Kingdom of Bahrain	Step-Down Subsidiary
23	Redington Limited, Ghana	Step-Down Subsidiary
24	Africa Joint Technical Services, Libya	Step-Down Subsidiary
25	Redington Uganda Limited, Uganda	Step-Down Subsidiary
26	Redington Kenya (EPZ) Limited, Kenya	Step-Down Subsidiary
27	Redington Rwanda Ltd., Rwanda	Step-Down Subsidiary
28	Cadensworth United Arab Emirates (LLC), Dubai, UAE	Step-Down Subsidiary
29	Redington Gulf FZE Co, Iraq	Step-Down Subsidiary
30	Redington Qatar WLL, Qatar	Step-Down Subsidiary
31	Redington Qatar Distribution WLL, Qatar	Step-Down Subsidiary
32	Redington Kazakhstan LLP, Kazakhstan	Step-Down Subsidiary
33	Redington Tanzania Limited, Tanzania	Step-Down Subsidiary
34	Redington Morocco Ltd, Morocco	Step-Down Subsidiary
35	Redington Angola Ltd., Angola	Step-Down Subsidiary
36	Redington Senegal Limited SARL, Senegal	Step-Down Subsidiary
37	Redington Saudi Arabia Distribution Company, Saudi Arabia	Step-Down Subsidiary
	Redington South Africa Distribution (PTY) Ltd, South Africa	Step-Down Subsidiary
38		,
39 P	(formerly Ensure Technical Services (PTY) Ltd) PayNet Odeme Hizmetleri AS, Turkey ODW International Trading FZCO, Dubai, UAF	Step-Down Subsidiary
40	W International Trading FZCO, Dubai, UAE	Step-Down Subsidiary

41	RNDC Alliance West Africa Limited, Nigeria	Step-Down Subsidiary
	Redington Turkey Teknoloji AS, Turkey (formerly known as	Step-Down Subsidiary
42	Linkplus Bilgisayar Sistemleri Sanayi ve Ticaret AS)	
43	ProConnect Saudi LLC, Saudi Arabia	Step-Down Subsidiary
44	Redington Distribution Company, Egypt	Step-Down Subsidiary
45	Ensure Middle East Technology Solutions LLC, UAE	Step-Down Subsidiary
46	Citrus Consulting Services FZ LLC, Dubai, UAE	Step-Down Subsidiary
	Arena Mobile Iletisim Hizmetleri Ve Tuketici Elektronigi Sanayi Ve	Step-Down Subsidiary
47	Ticaret AS, Turkey	
48	Online Elektronik Ticaret Hizmetleri AS, Turkey	Step-Down Subsidiary
49	Paynet (Kibris) Odeme Hizmetleri Limited, Cyprus	Step-Down Subsidiary
50	Redington Cote d'Ivoire SARL, Cote d'Ivoire	Step-Down Subsidiary
51	Redington Saudi for Trading, Saudi Arabia	Step-Down Subsidiary
52	Ensure Gulf FZE, Dubai, UAE	Step-Down Subsidiary
53	Ensure Services Uganda Limited, Uganda	Step-Down Subsidiary
54	Ensure Technical Services Tanzania Limited, Tanzania	Step-Down Subsidiary
55	Ensure Ghana Limited, Ghana	Step-Down Subsidiary
56	Ensure Technical Services Morocco Limited (Sarl), Morocco	Step-Down Subsidiary
57	Ensure Middle East Trading LLC, UAE	Step-Down Subsidiary
58	Redington Bahrain WLL, Bahrain	Step-Down Subsidiary
59	Redington Gulf FZE Jordan, Jordan	Step-Down Subsidiary
	Arena Connect Teknoloji Sanayi Ve Ticaret A.S (formerly Brightstar	Step-Down Subsidiary
60	Telekomunikasyon Dagitim Ltd Sti, Turkey)	
	Arena Connect Iletisim Ve Servis Limited Sirketi (formerly MPX	Step-Down Subsidiary
61	Iletisim ve Servis Limited Şirketi, Turkey)	
62	Redington Gulf Arabia for Information Technology	Step-Down Subsidiary
63	Redington (India) Investments Limited, India	Associate
64	Currents Technology Retail (India) Limited, India	Subsidiary of Associate

