

Registered & Corporate Office
Redington (India) Limited

Redington House, Centre Point, Plot. No.11 (SP), Thiru.Vi.Ka Industrial Estate, Guindy, Chennai - 600032. Tamil Nadu, INDIA Tel:+91 44 4224 3353 Fax:+91 44 2225 3799 CIN:L52599TN1961PLC028758

www.redingtongroup.com

August 3, 2022

The National Stock Exchange of India Limited, BSE Limited

Exchange Plaza,

Bandra-Kurla Complex, Floor 25, Phiroze Jeejeebhoy Towers,

Bandra (E), Mumbai – 400051. Dalal Street, Mumbai — 400 001

Symbol: REDINGTON Scrip: 532805

Dear Sir/Madam,

Sub: Corporate Presentation

This is further to our announcement on the Unaudited financial results for the quarter ended June 30, 2022, we enclose herewith a copy of the corporate presentation. The same will also be uploaded on the website of the Company at https://redingtongroup.com/india/financials-and-reports/

We request you to kindly take the above information on record.

Thanking you.

Yours truly,

M. Muthukumarasamy Company Secretary



CORPORATE PRESENTATION

Aug 2022






Table Of Content

- About Redington
- Board of Directors and Shareholders
- Our Strategy and Growth Vectors
- CSR
- Financials
- Recognitions







Disclaimer

This presentation contains "forward looking statements" including, but without limitation, statements relating to the implementation of strategic initiatives, and other statements relating to Redington India Limited's future business developments and economic performance.

While these forward-looking statements indicate our assessment and future expectations concerning the development of our business, a number of risks, uncertainties and other unknown factors could cause actual developments and results to differ materially from our expectations.

These factors include, but are not limited to, general market, macro-economic, governmental and regulatory trends, movements in currency exchange and interest rates, competitive pressures, technological developments, changes in the financial conditions of third parties dealing with us, legislative developments, and other key factors that could affect our business and financial performance.

Redington India Limited undertakes no obligation to periodically revise any forward-looking statements to reflect future / likely events or circumstances.

MSCI DISCI AIMER STATEMENT

THE USE BY REDINGTON (INDIA) LTD OF ANY MSCI ESG RESEARCH LLC OR ITS AFFILIATES ("MSCI") DATA, AND THE USE OF MSCI LOGOS, TRADEMARKS, SERVICE MARKS OR INDEX NAMES HEREIN, DO NOT CONSTITUTE A SPONSORSHIP, ENDORSEMENT, RECOMMENDATION, OR PROMOTION OF REDINGTON (INDIA) LIMITED BY MSCI. MSCI SERVICES AND DATA ARE THE PROPERTY OF MSCI OR ITS INFORMATION PROVIDERS AND ARE PROVIDED 'AS-IS' AND WITHOUT WARRANTY. MSCI NAMES AND LOGOS ARE TRADEMARKS OR SERVICE MARKS OF MSCI.





Products, Service & Solutions Company

- An Emerging Markets Multinational with presence across 38 markets
- Distributor à entire gamut of IT products, Smartphones, Non-tech products, etc.
- Service & Solutions à Enterprise Professional Services, Cloud Managed Services, Logistics Services, Support Services, 3D Printing services



Expansive Network & Strong Relationships

- Over 290+ brands associations and servicing 38,600+channel partners
- 4,518+ Redingtonians creating a culture of inclusion, creativity, and innovation



Professionally run & Board-governed

- SEBI status A listed entity with no promoter
- Independent Director as the Chairman since listing
- Majority of the Executive Leadership team with 15+ years of experience
- In Feb 2022, Redington (India) Ltd continued to maintain its rating of BBB rating in the MSCI ESG Ratings assessment*



Outstanding Financial Performance

- \$8.4bn+ company with a strong double digit-CAGR for 16 years
- ROE at 24% (~1.5X FY21) and ROCE at 66% (~2X FY21) in FY22



Our Portfolio





PCs, Laptops, Tablets



Printers & Print Supplies



Smartphones



Networking



Software



Server and Storage



License & Subscription

Consumer & commercial PCs, desktops, laptops, iPads and MacBooks

Printers & related consumables and accessories

Wide assortment of smartphones

Basic switching or routing to software-defined networking

Business productivity software to software used for specific business verticals

Building the optimal data strategy for customers

Licensing & Subscription services for Autodesk, Microsoft, etc.



Security



Cloud Re-sell & Managed Services



Printing Services



Logistics Services



Support Services



Solar

Enterprise security solutions

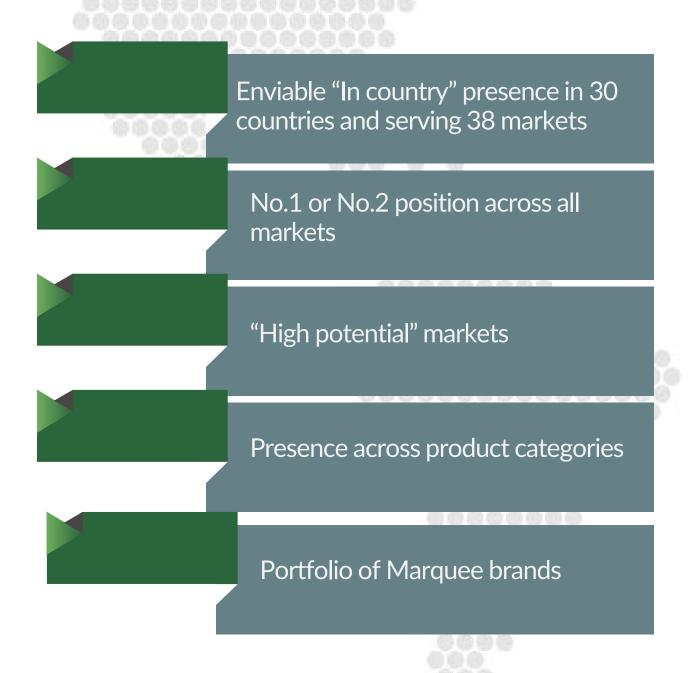
Cloud Management Platform enabled, S.M.A.R.T. Cloud Adoption Framework Digital printing (HP Indigo) and 3D printing

ProConnect,-offering Warehousing, Transportation & VAS Warranty services, Infrastructure Managed Services

Solar systems installation and after sales service



Our Presence





South Africa



CHECK POINT

Our Brand & Channel Partners



Tyco Electronics

TREND

CHANNEL PARTNERS

- Sub Distributors
- Retailers
- Large Format Retailers
- Multi Brand Retailers
- Branded Stores
- Resellers
- Corporate Resellers
- Value Added Resellers
- System Integrators
- Independent Software Vendors (ISVs)
- E-Commerce Players

Enviable Partnerships with over 290+ brands-

oppo

mware[®]

Google Cloud



Board of Directors

Independent Directors



Prof. Ramachandran
Professor, Corporate
Policy & Strategy
IIM,Bengaluru



V. S. Hariharan Ex. VicePresident, Hewlett-Packard, Singapore



Keith WF Bradley
Ex. President,
Ingram Micro, North
America



B RamaratnamProfessional Director



Anita P Belani Sr. Business & Human Capital Leader

— Executive Directors —



Rajiv Srivastava Managing Director



S V Krishnan Whole- Time Director & Global CFO

- Non- Executive Directors —



Tu, Shu-Chyuan
VP, Group Business
Strategy &
Development
Synnex Tech, Taiwan



Chen, Yi-Ju
Vice Director, Finance
Planning & Mgmt
Synnex Tech, Taiwan
IIM,Bengaluru







HDFC Mutual Fund



Fidelity Management & Research (FMR)



ICICIPru Life Insurance



Franklin Templeton Investments



Massachusetts Institute Of Technology
Investment Management Company



The Vanguard Group



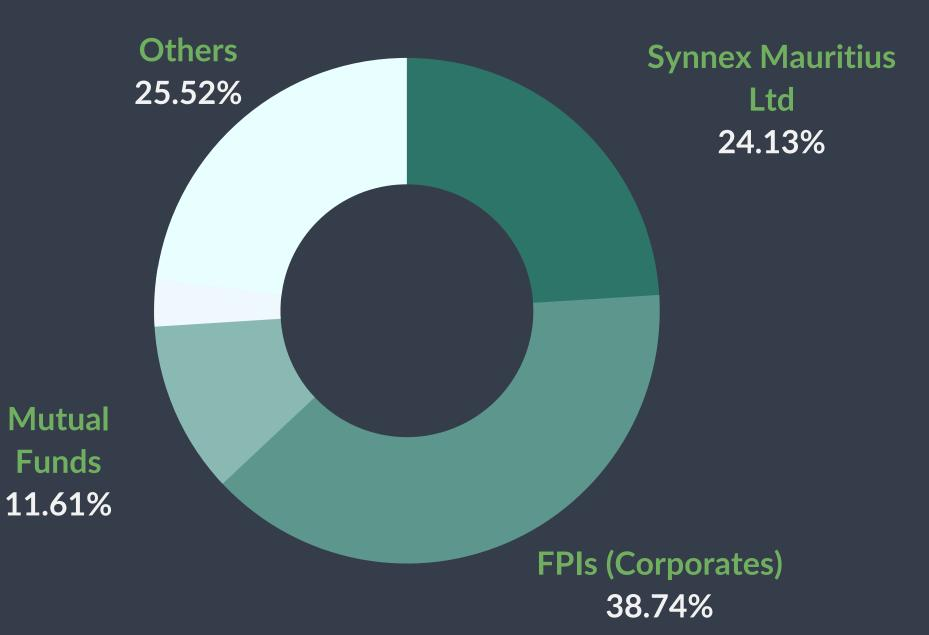
Tata MF



Ruane, Cunniff & GoldFarb



Our Shareholders





Our Strategy

Bringing innovation faster to market

Cloud, 3D printing, Metaverse, Quantum Computing, AR/VR, 5G, Borderless Network, Smart Analytics, Blockchain and cyber-security etc.




Business Model Re-invention

- From brick & mortar to Omni-channel play
- From Products to Services play
- Moving towards XaaS revolution
- Consistent & Continuous Value-Addition to brands & channel partners

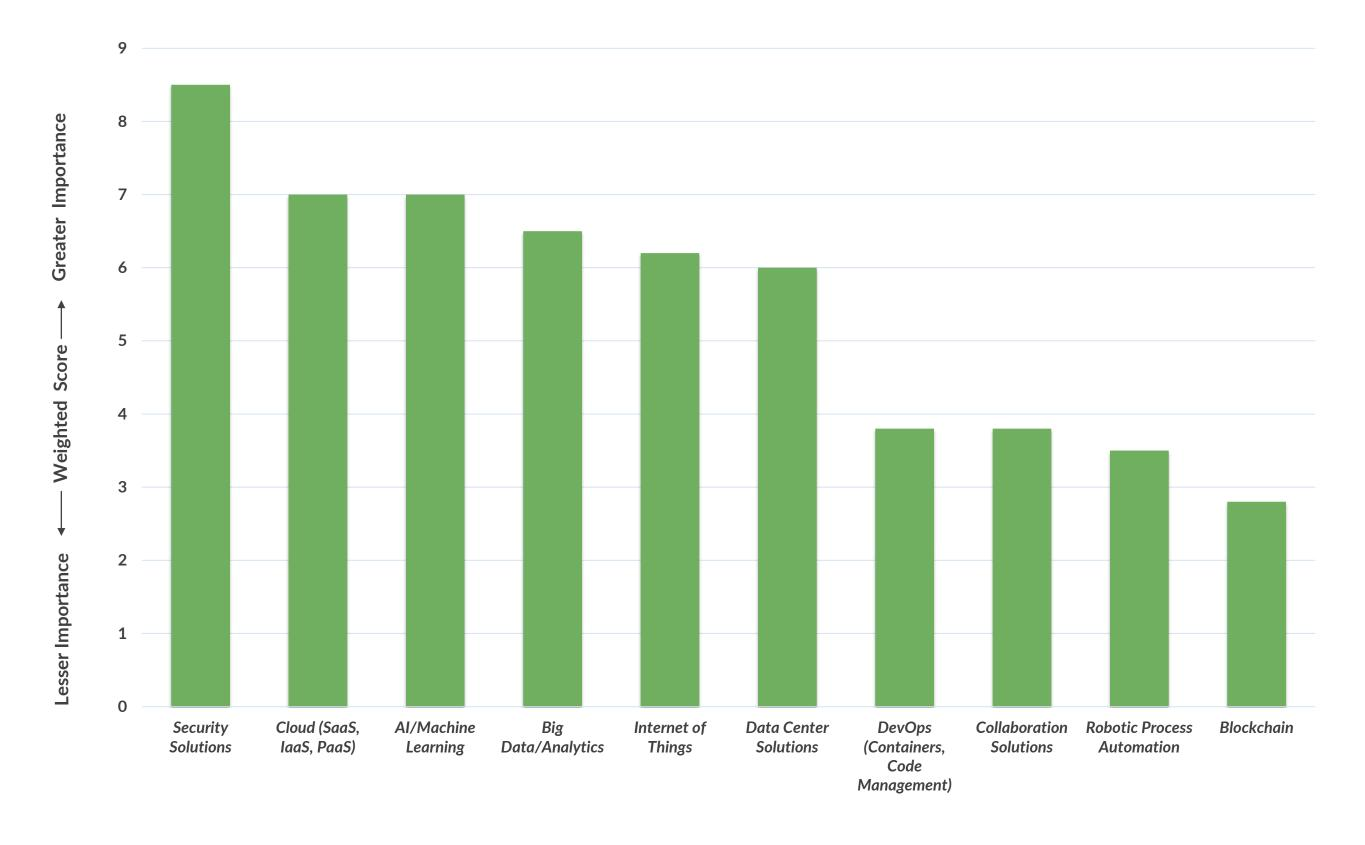
Become an end to end technology service provider

Continue being a Key Player in Existing Tech Practices - Shared services, Marketing services, Business process services, Partner growth management.





Technology
Trends in the
Future



Note: GTDC commissioned Vation Ventures who surveyed and interviewed key constituents from distributors and their OEM vendor partners. The majority of study participants – nearly 69% – possess greater than a decade of experience working with technology distributors. Those new to distribution also represented a sizable 10% of the respondents, and approximately 21% indicated between 5-10 yrs. of distribution-related experience

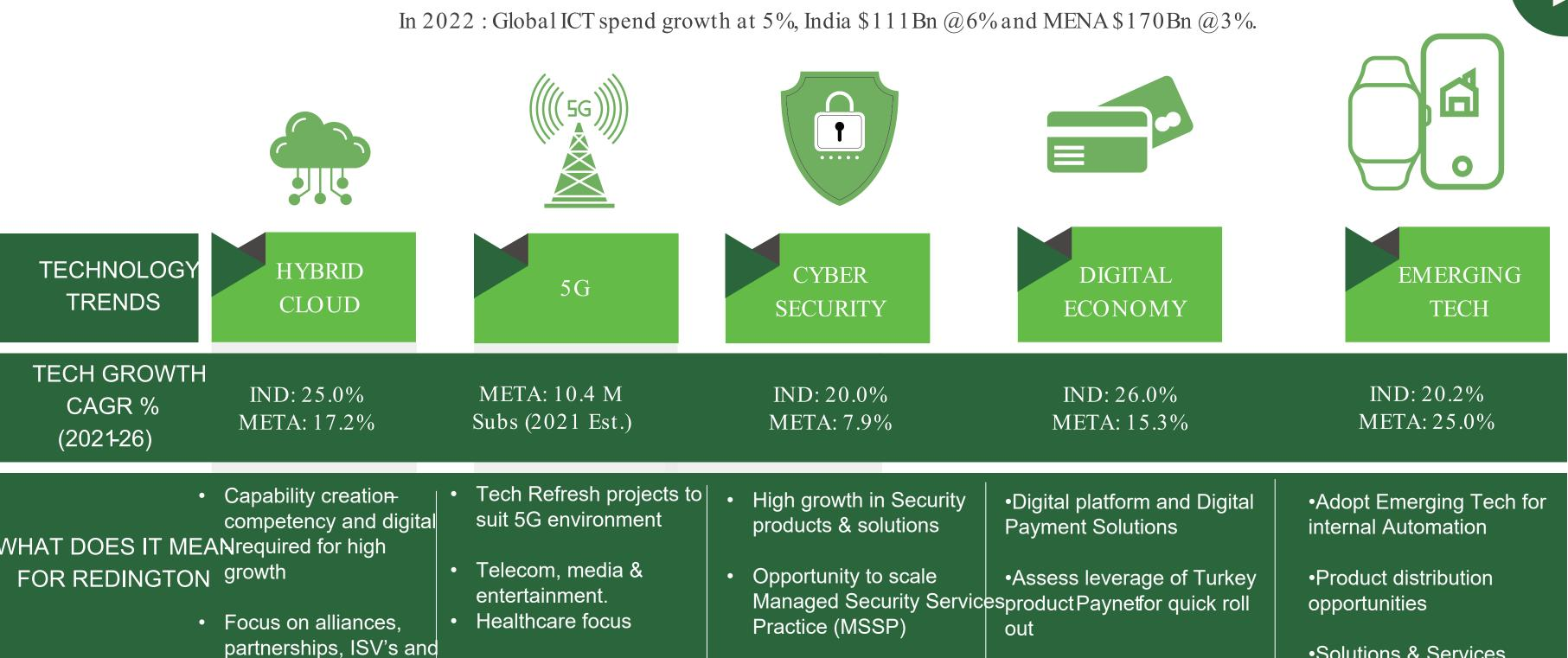
Source: GTDC, Redington



Key Tech Trends

Solutions & Services

offerings



service delivery

Increased device demand





Biz Model Trends

BUSINESS MODEL Trends

WHAT DOES IT

MEAN FOR

REDINGTON

CONSUMPTION MODELS

Products to Services



- Build capability to transition to XaaS
- Create subscription portfolio



Physical to Online



- Develop a strong endto-end Digital Business Model
- Exploit Marketplace opportunity



Emerging Tech



- •Innovate, invest on new/future tech
- Organic and/or inorganic



M&A, Product, Geo



- •Strengthen presence in high growth markets
- Biz diversification

WORK LOCATION

Hybrid work Model



 Automation products and solutions for a changed workstyle and lifestyle





Cloud Trends

VERTICAL-SPECIFIC SOLUTIONS HYBRID/MULTI-CLOUD SOLUTIONS

BACKUP &
DISASTER
RECOVERY

SERVERLESS ARCHITECTURE CLOUD & EMERGING TECH


CLOUD Trends

Infrastructure to Industry Verticals

Private to Hybrid

Data Loss to Backup/Recovery Traditional to Serverless

Standalone to Integrated









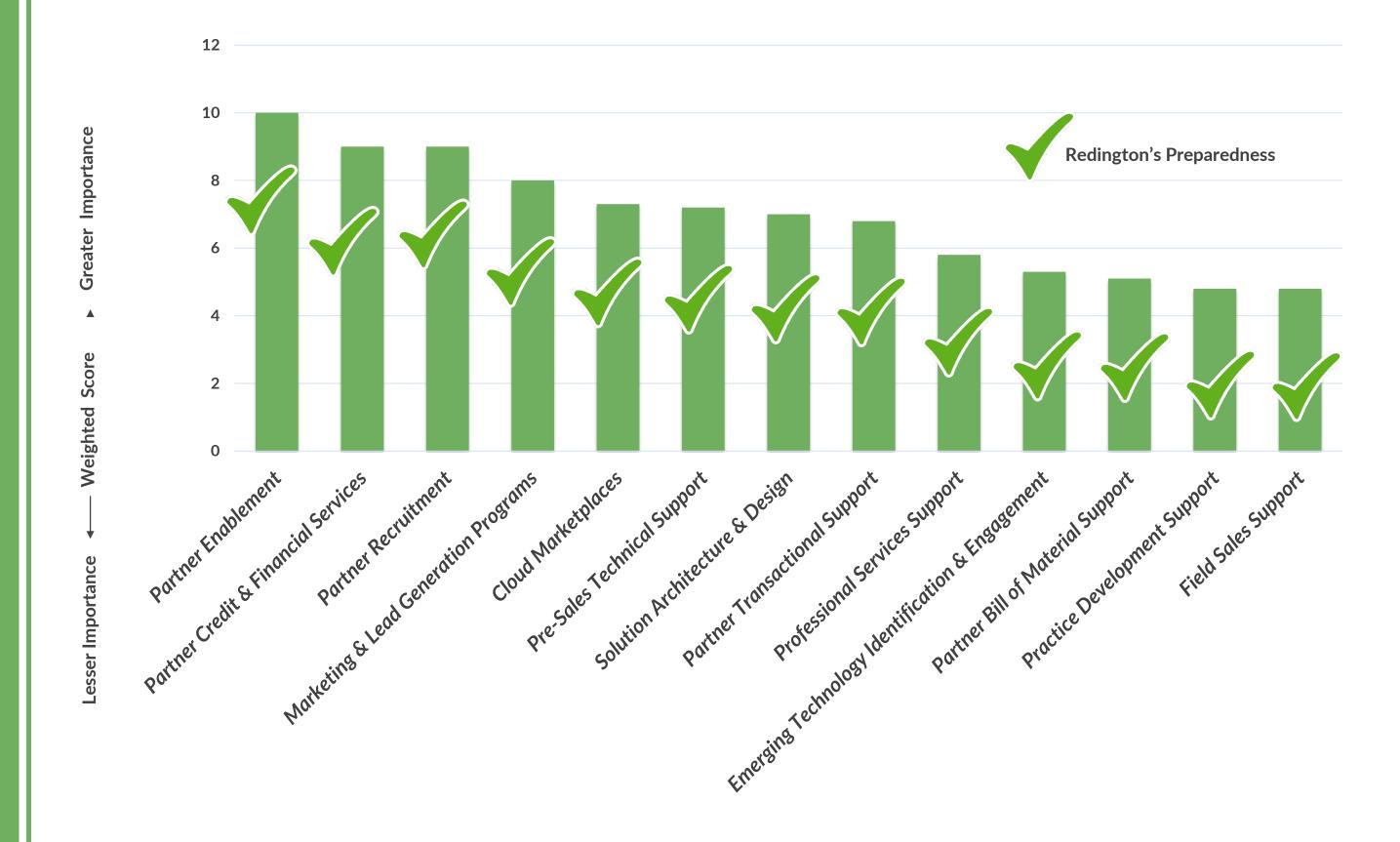


WHAT DOES IT
MEAN FOR
REDINGTON

- •Build a strong end-to end cloud solutions framework and capability across assessment, planning, design, implementation, maintenance and support, migration, consulting and managed services
- •Collaborate with key cloud vendors and ecosystem partners (Data centre, Servers, Storage, AI, IoT, Cybersecurity, Analytics, Collaboration & Edge Computing)
- •Offer standalone as well as packaged, integrated B2B solutions; and XaaS



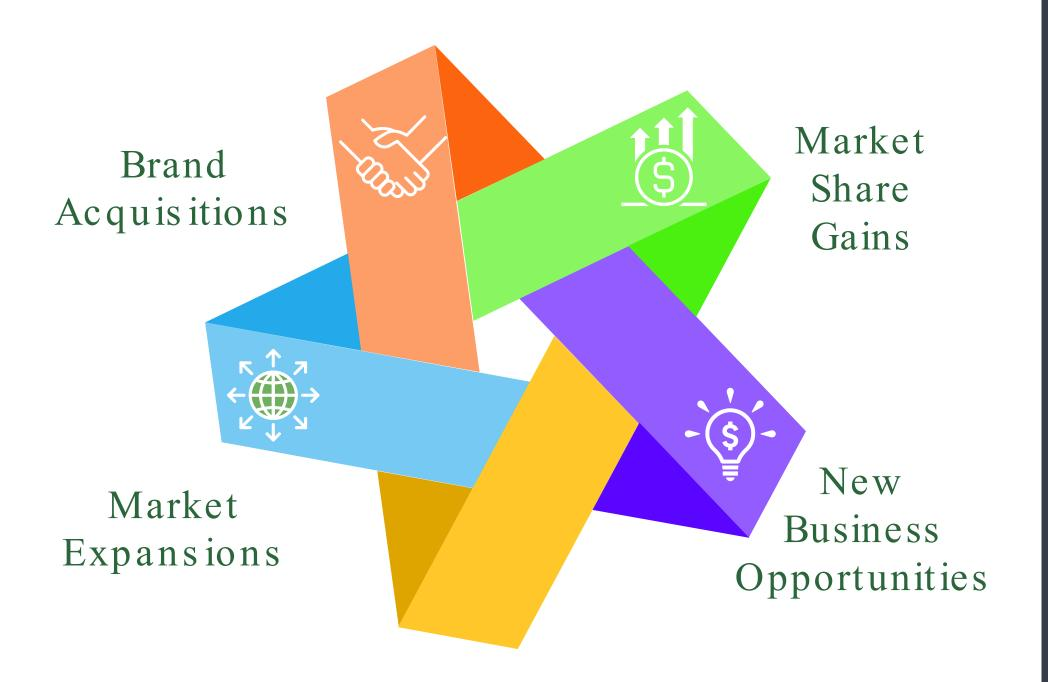
Changing Distribution Needs & our Preparedness



Note: GTDC commissioned Vation Ventures who surveyed and interviewed key constituents from distributors and their OEM vendor partners. The majority of study participants – nearly 69% – possess greater than a decade of experience working with technology distributors. Those new to distribution also represented a sizable 10% of the respondents, and approximately 21% indicated between 5-10 yrs. of distribution-related experience

Source: GTDC, Redington





Our Growth Vectors & Objectives

Key Objectives:

- Aggressive share gain across Products, Brands
 & Markets
- Increase omni-channel presence
- Increase Digital adoption and provide everything "As a Service"
- Be the most admired organization
- Focus on scaling ESG portfolio



Redington Corporate Social Responsibility





Corporate Social Responsibility



Through its CSR initiatives, Redington played a role of catalyst for social development by implementing CSR Projects in the areas of Education, Health, Skill Development, Environment, Differently Abled and Disaster Response.

Through Environment initiatives renovated & constructed:

- 4 Village Ponds (This Increased the water storage 12,000 M3 & Water catchment by 36,000 Kilo Litres)
- 3 Model Bio Gas Plants
- 16 community wells
- 6 Rainwater Harvesting Structures (New Water Storage Capacity is 52 Kilo Litres)





This has resulted in increasing the water inflow and ground water-table at the respective villages, further enabled the villagers to access water all year round for domestic consumption and agriculture. Further reduced usage of fossil fuel by alternating with Biofuel.



Corporate Social Responsibility

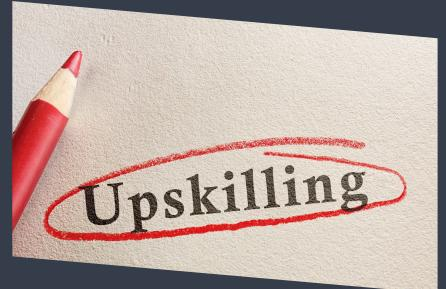


SKILL TRAINING 1 TAMIL NADU

Trained and equipped unemployed youth to avail job opportunities and lead a financially independent life

- Provided training on SCM Skill and basic computer skills
- Trained 100 youth 20 are Differently Abled





HEALTHII TUMKUR, KARNATAKA & VIJAYWADA, ANDHRA PRADESH

Provided basic health care to rural populace at their door step

- Telemedicine Consultation
- Mobile Health Van
- Reach out 25000 Villagers







Corporate Social Responsibility




WASH PROJECT I ULUBERIA, WEST BENGAL

Ensured school children got access to WASH facilities at schools and improved their hygiene behaviour:

- Renovated 3 Sanatory Blocks
- Benefitted 2500 Students
- Students WATSAN Committee @ 3 Schools





EDUCATION I ULUBERIA, WEST BENGAL & NILGIRIS, TAMIL NADU

Improved functional literacy and numeracy among children (from grade 6 to grade 8) & basic skills of reading, writing and basic arithmetic

- GradeTech based education 6 to 8
- Live Worksheet
- Benefitted 1800 Students

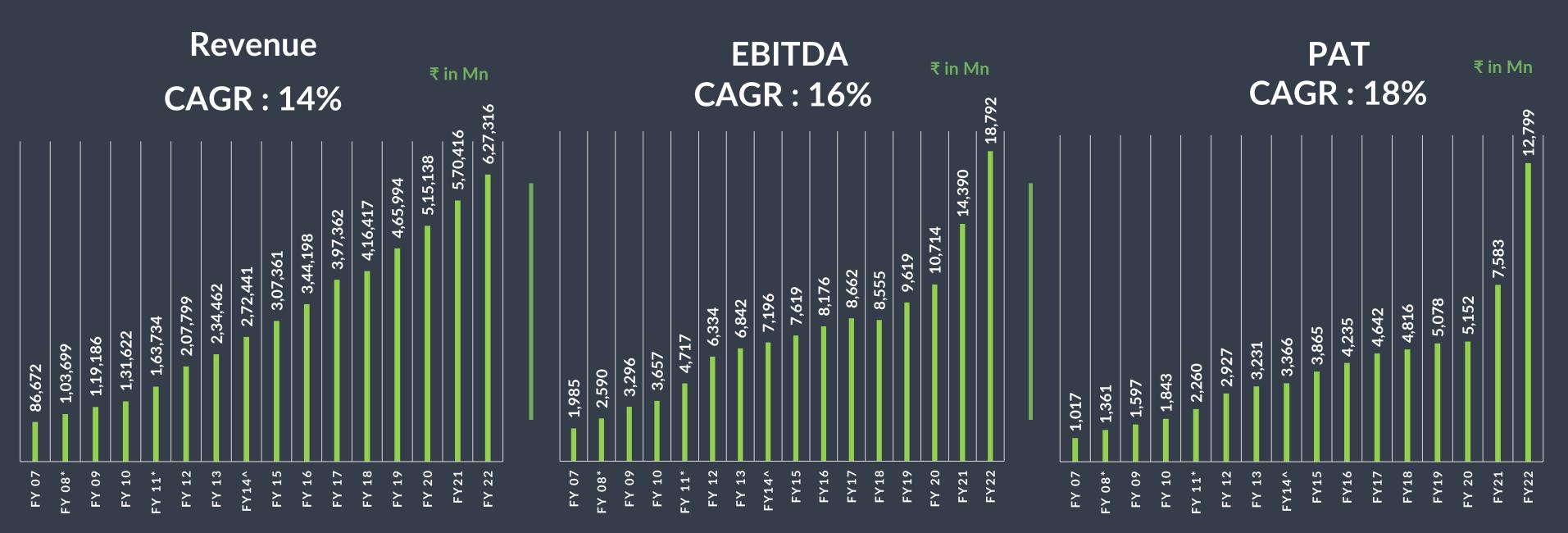






Performance Since Listing

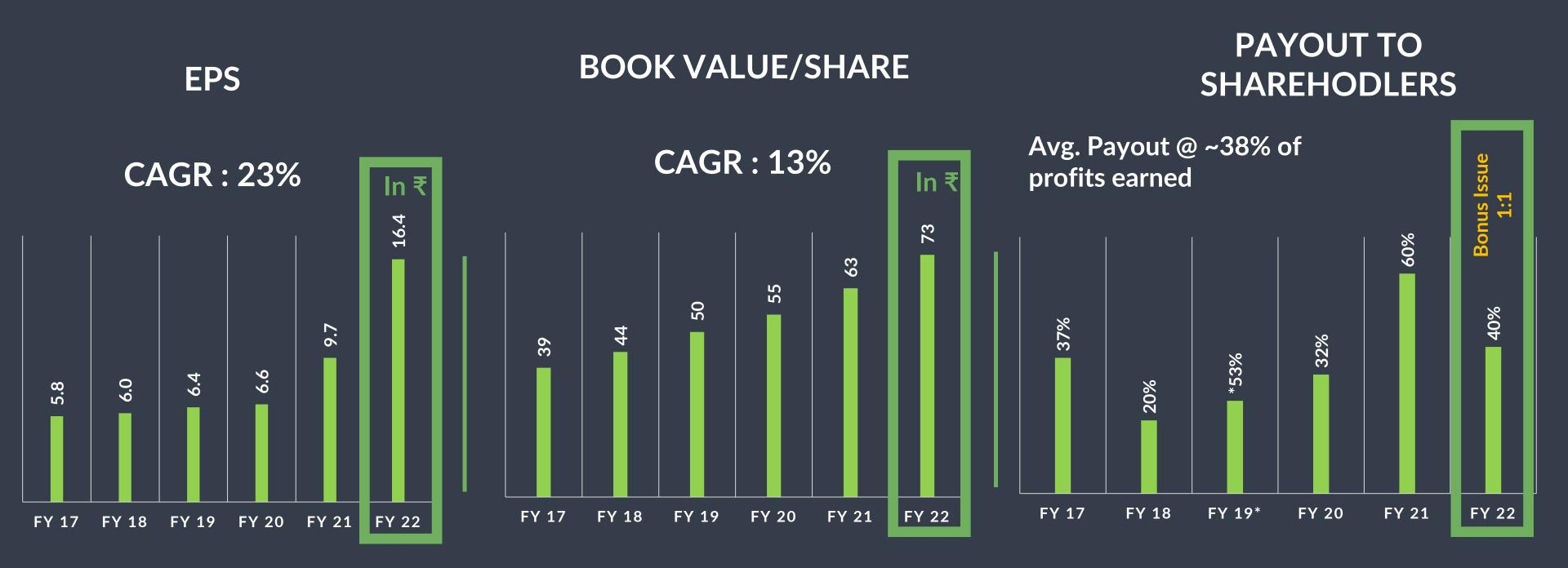
Surpassed INR 600 Bn milestone mark in Revenues



^{*}Post acquisition of Easyaccess Financial Services in FY 08 and Arena in FY 11. ^ Post sale of Easyaccess Financial Services FY21 PAT has been restated to provide RCS merger effect



Value Creation for our Stakeholders



^{*}Includes both dividend & buyback

Note: Bonus issue of 1:1 declared in FY22, in recognition of superior performance Note: Special dividend declared in FY21, in recognition of superior performance Note: Special dividend declared in FY17, to commemorate 10 years of listing

Note: FY21 EPS has been restated to provide RCS merger effect



Q1FY23 Performance Snapshot



REVENUE

25%

Q1FY23: Rs. 1,68,283 Mn Q1FY22: Rs. 1,34,740 Mn **EBITDA**

34%

Q1FY23 : Rs.4,870 Mn Q1FY22 : Rs.3,642 Mn **PAT**

33%

Q1FY23 : Rs.3,158 Mn Q1FY22 : Rs.2,367 Mn

WC Days

28 Days

Q1FY22 : 18 days

ROE

21.3%

Q1FY22:18.8%

ROCE^

41.1%

Q1FY22:52.2%







Redington Recognitions

2022

- Palo Alto- Best Distributor in JAPAC for PA400 initiative
- Oracle Linux & Virtualization Distributor of the year
- Veeam- Distributor of the year
- Cisco- Scale distribution partner of the year
- Dell- Biggest distributor of the year
- Cisco- Highest number of Active partners
- Cisco Best Practices among APJC Distributors
- HP Indigo Supplies Excellence Award APJ
- HP Indigo Services Excellence Award APJ
- Hitachi Best Distributor South Region
- Intel Partner of the year-2022 (APAC & Japan)
- Microsoft Best Distributor Microsoft Surface Pro Business

2021

- IBM- Distribution- IBM Partner EcoSystem Summit Awards
- PTC-Partner Network Award
- NetApp- Best National Distributor
- McAfee Distributor for the Year -FY20
- Nutanix- Distributor Partner of the Year

2020

- IBM- ISA Business Excellence Awards 2020
- Sophos Distributor of the Year 2020
- HPE India Distributor of the year 2020
- IBM Best Digital Marketing Planning Awards India Asia Pacific. (2020)
- Dell Excellence in Digital Marketing 2020
- Juniper Distribution Partner of the Year 2020



Thank You

