

Corporate Office

Redington (India) Limited

"Redington House" Centre Point Plot. Nos. 8 & 11 (SP) Thiru.Vi.Ka Industrial Estate, Guindy, Chennai- 600032. Board No : + 91 - 44 - 42243353 Fax No : + 91 - 44 - 22253799 CIN : L52599TN1961PLC028758

21st November, 2017

National Stock Exchange of India Limited Exchange Plaza Bandra-Kurla Complex, Bandra (E), Mumbai – 400051.

Dear Sir/Madam,

Sub: Submission of updated Corporate Presentation

This has reference to the corporate presentation submitted pursuant to Regulation 30(2) and 46(2)(o) of the SEBI (Listing Obligations and Disclosure Requirements) Regulations, 2015 on 31st October, 2017.

We are enclosing herewith the updated corporate presentation.

Kindly take this on record.

Thanking you,

Very truly yours,

M. Muthukumarasamy Company Secretary.

Cc: BSE Limited Floor 25, Phiroze Jeejeebhoy Towers, Dalal Street, Mumbai – 400 001



Corporate Overview

September, 2017

ts in the second Lifestyle Products **Technology** Distributor **Logistic Solutions** Varehousing **Global Presence Channel Development Support Services Inventory Management Cloud Services**

About Us

Subsidiaries

Performance

Board and Management



COMPANY OVERVIEW







Leading Technology Distributor in Middle East & Africa

No.2 in India

Logistics and After Sales Support Services through "ProConnect" and "Ensure" Recognized as a strong & solid partner by over 200+ brands

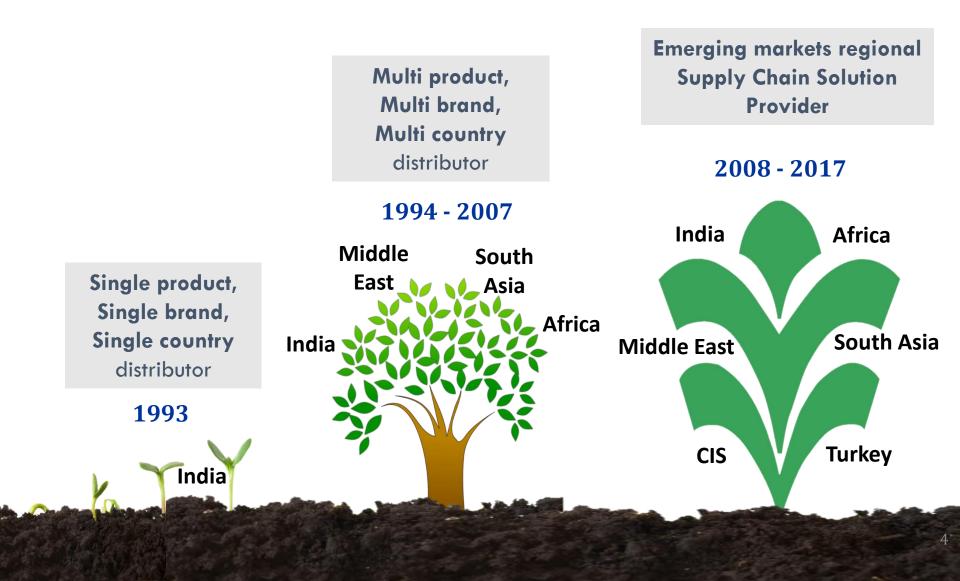
\$6bn+
revenue
company

Double digit 10 year CAGR

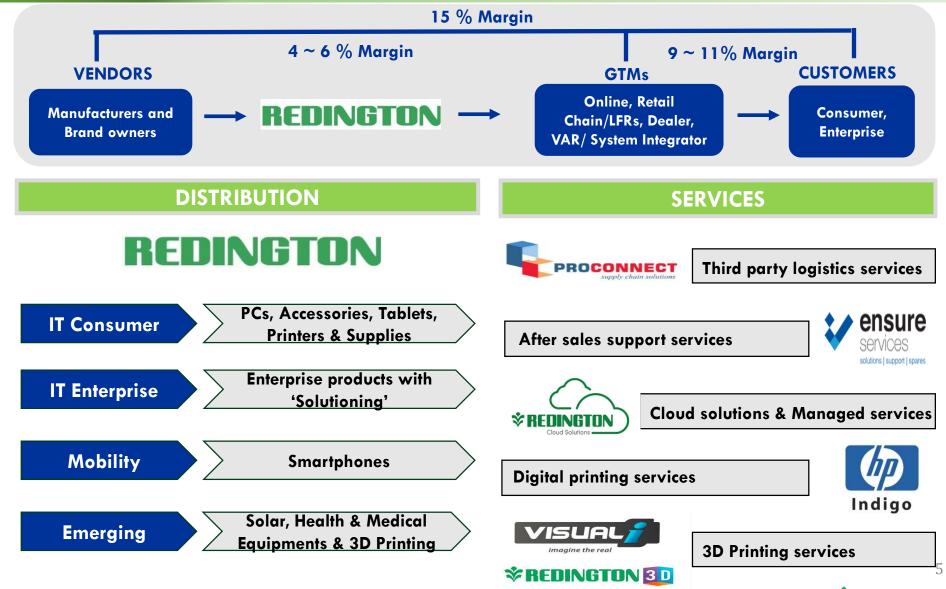
Growth (Revenue, EBITDA, PAT)

3

OUR JOURNEY



END-TO-END SUPPLY CHAIN SOLUTION PROVIDER







*Transacted partners in the last 3 years

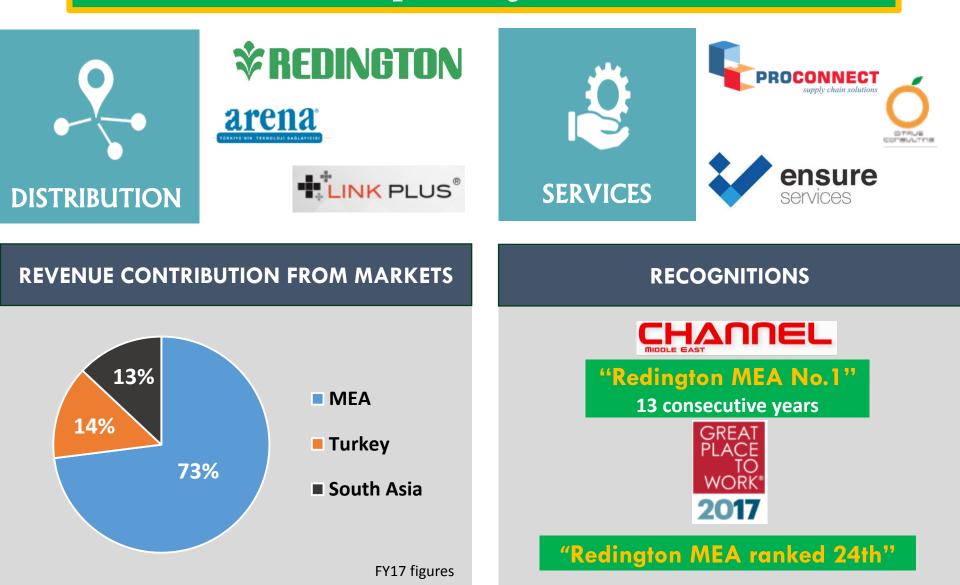
S REI

STRONG PARTNERSHIPS



OVERSEAS SNAPSHOT

Presence in 23 countries, partnering with more than 140+ brands



About Us

Subsidiaries

Performance

Board and Management

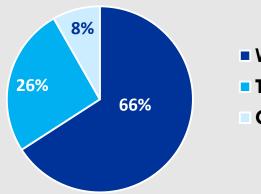


PROCONNECT INDIA - SNAPSHOT





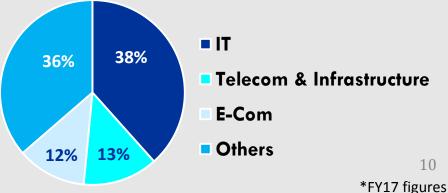
Revenue contribution from Services*



Warehousing

- Transportation
- Others





AUTOMATED DISTRIBUTION CENTRES





Chennai

- Land Area 11.56 acres
- Operational since July 2009
- Built in capacity 375,000 sq. ft.
- Utilized capacity 68%



Kolkata

- Land Area 13.76 acres
- Operational since February 2014
- Built in capacity 150,000 sq. ft.
- Utilized capacity 94%



Dubai

- Land Area* 5.17 acres
- Operational since September 2010
- Build in capacity 94,723 sq. ft.
- Utilized capacity 100%



RACKING SYSTEM INSIDE ADC



MACHINE HANDLING EQUIPMENTS

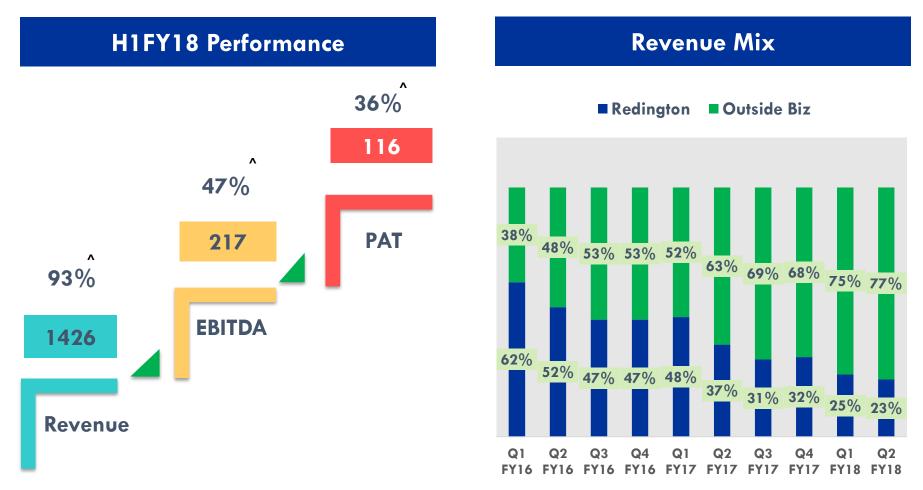


SHRINK WRAPPING

* Long Lease ***RE**



₹ in million



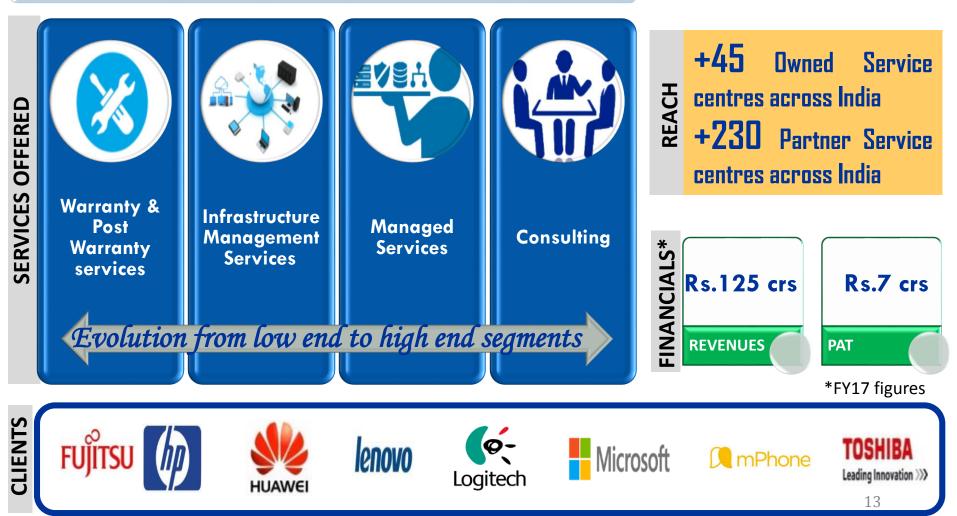
12

ENSURE INDIA — SUPPORT SERVICES

Wholly owned subsidiary of Redington

Preferred Service partner with Pan India presence





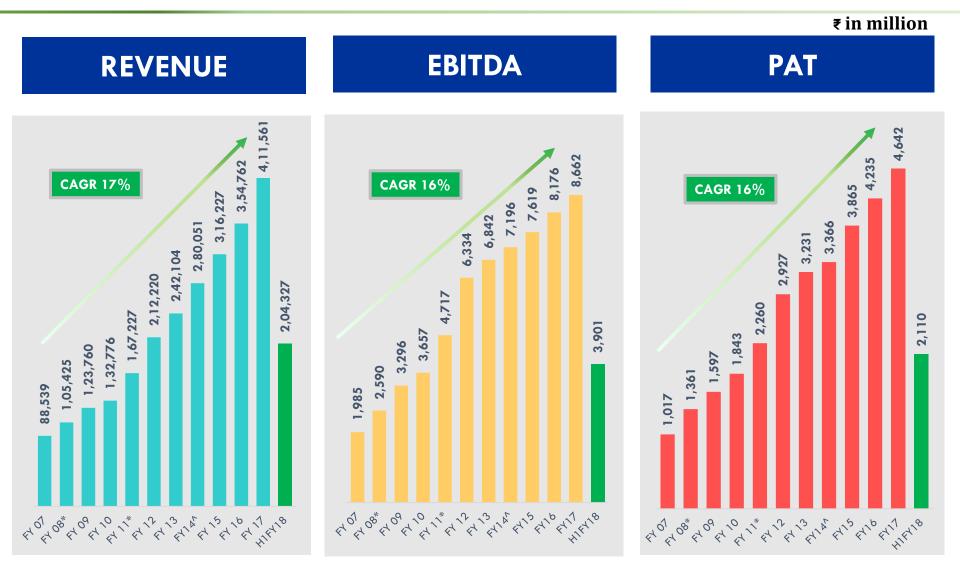
About Us

Subsidiaries

Performance

Board and Management

FINANCIAL PERFORMANCE

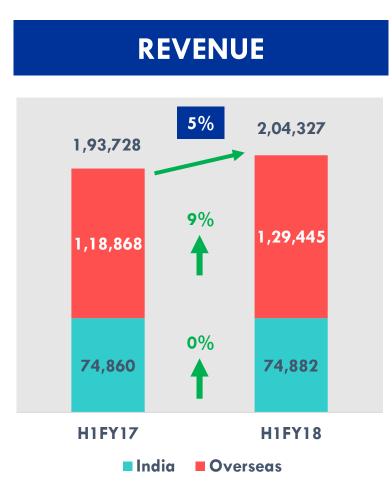


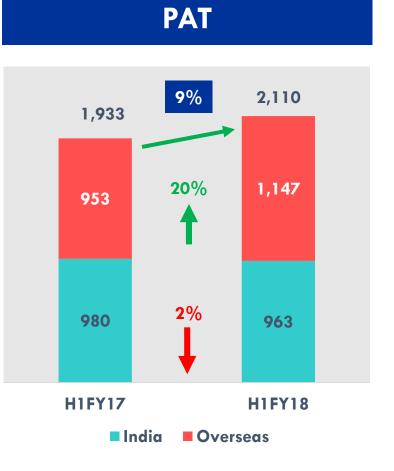
*Post acquisition of Easyaccess Financial Services in FY 08 and Arena in FY 11. ^ Post sale of Easyaccess Financial Services . CAGR computed for full year

***REDING**

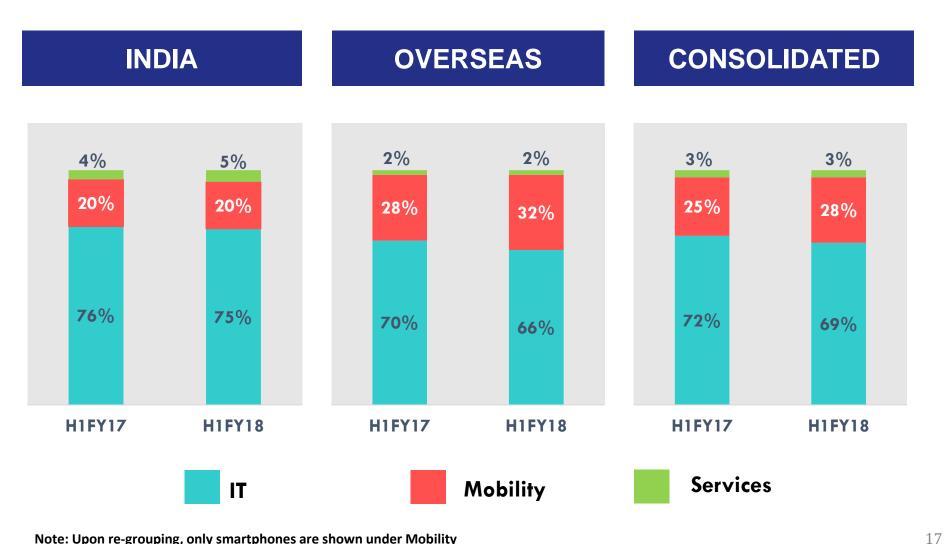
PERFORMANCE BY MARKET

₹ in million





16 *****REDINGTON



Note: Upon re-grouping, only smartphones are shown under Mobility

GEOGRAPHICAL CONTRIBUTION



REVENUE

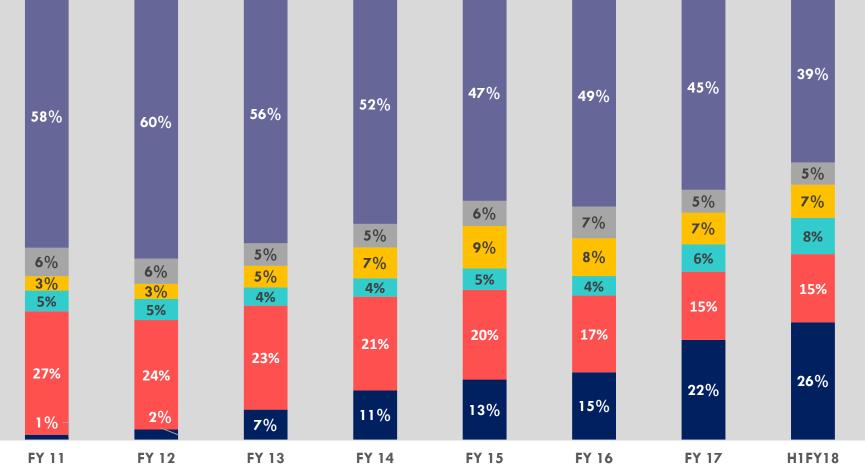
India Overseas

PAT



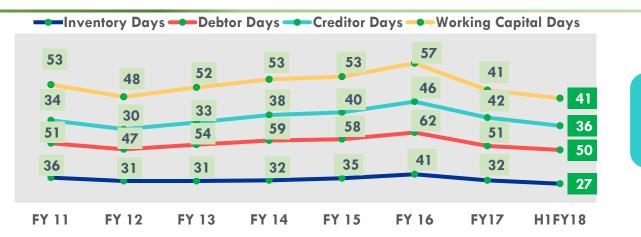
TOP FIVE VENDORS

APPLE HP Inc DELL EMC LENOVO HP Ent OTHERS



Note: Effect of Dell EMC merger is shown partly in FY17 figures and fully in H1FY18 figures

KEY OPERATING METRICS



Working Capital Days at sustainable levels

Particulars (Rs in million)	H1FY18	H1FY17
Net Cash Flow from Operations	3,145	9,708
Free Cashflow	982	7,600

Generated positive free cash flow



Minimal impact of risk

20

*** REDING**

₹ in million

Particulars	H1FY18	FY17	FY16	FY15	FY14^	FY 13	FY 12	FY 11*
Total Revenue	2,04,327	4,11,561	3,54,762	3,16,227	2,80,051	2,42,104	2,12,220	1,67,227
EBITDA	3,901	8,662	8,176	7,619	7,196	6,842	6,334	4,717
ΡΑΤ	2,110	4,642	4,235	3,865	3,367	3,231	2,927	2,260
Networth	32,662	31,479	29,494	23,742	20,213	16,407	13,225	12,553
Capital Employed	55,141	50,252	56,659	44,468	39,938	39,471	34,776	31,863
EBITDA Margins	1.9%	2.1%	2.3%	2.4%	2.6%	2.8%	3.0%	2.8%
PAT Margins	1.0%	1.1%	1.2%	1.2%	1.2%	1.3%	1.4%	1.4%
Return on Avg. Capital Employed	13.8%	15.2%	14.9%	17.2%	17.2%	17.7%	18.4%	16.0%
Return on Avg. Equity	13.2%	15.3%	15.6%	18.2%	19.1%	22.8%	23.9%	20.0%
EPS (₹)^	5.3	11.6	10.6	9.7	8.4	8.1	7.4	5.7
Book Value per share (₹)	81.1	78.2	73.2	57.6	48.8	39.5	33.2	31.7

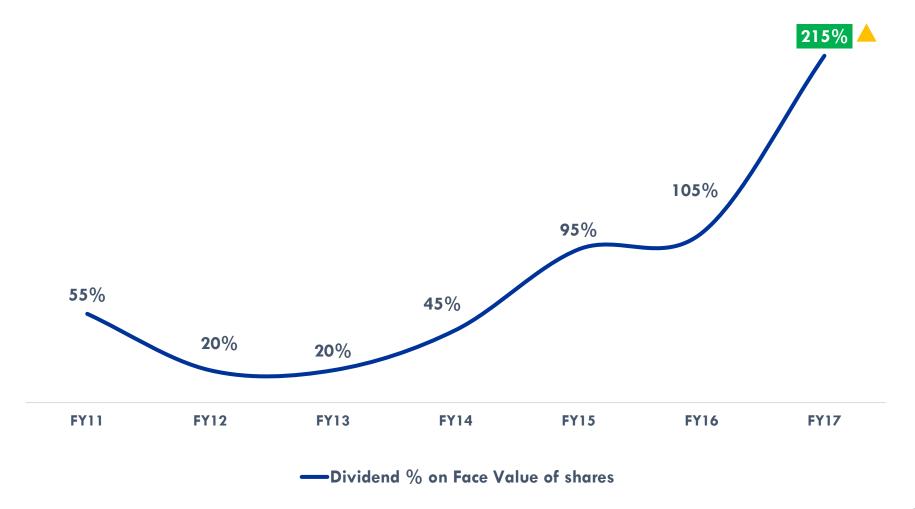
*Post acquisition of following entities Arena in FY11.

^For EPS calculation - weighted average number of equity shares have been considered. For EPS & Book Value Calculation the post split number of shares (From Rs.10/- to Rs.2/- per share) has been considered . EPS is for the period and not annualised. ***REDINGTON**

21

DIVIDEND DISTRIBUTION

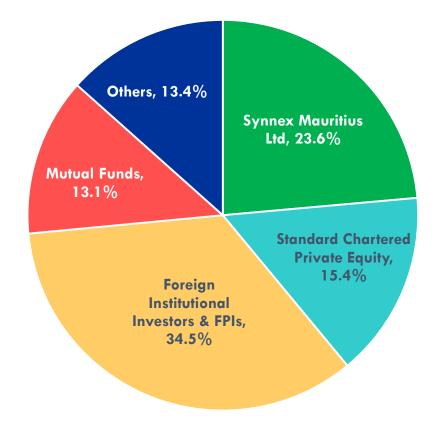
Dividend Policy : 20% pay-out on profits earned



22

* RFDIN

SHAREHOLDING PATTERN (As at Sept 30, 2017)



Other prominent shareholders



Fidelity

PICICI **PRIDENTIAL** LIFE INSURAN

ICICI Prudential Life Insurance



HDFC HDFC Small & Midcap Fund



Franklin Templeton Fund



Reliance Mutual Fund

Morgan Stanley

Morgan Stanley



Dimensional Fund Advisors



Vanguard Vanguard Mutual Fund

Note: Harrow Investment Holding Ltd. have divested their entire stake in the month of July'17

BLACKROCK[®] Blackrock Fund

23

*** REDIN**

About Us

Subsidiaries

Performance

Board and Management

BOARD OF DIRECTORS

Independent Directors



Prof. Ramachandran Chairman Professor Corporate Policy & Strategy IIM, Bangalore



V. S. Hariharan Ex. Vice President, Hewlett-Packard, Singapore



Keith WF Bradley Ex.President, Ingram Micro, North America

Executive Directors



Raj Shankar Managing Director



E H Kasturi Rangan Whole time Director

Non-Executive Directors



Tu, Shu-Chyuan General Manager Business Development Synnex Tech, Taiwan



Lin, Tai-Yang Director of Finance Planning and Management Synnex Tech, Taiwan



B Ramaratnam Professional Director



Udai Dhawan Managing Director, Standard Chartered Private Equity, India



OUR EXPERIENCED EXECUTIVE TEAM



Raj Shankar Managing Director



P S Neogi Joint COO, IT Division, India



E H Kasturi Rangan Joint COO, India



Ramesh Natarajan Sr. President, India



Dr. R. Arunachalam Sr. Vice President, ProConnect Logistics, India



S V Krishnan Chief Financial Officer



S V Rao Vice President, Ensure Services, India



Ashish Bharti President, IT Volume Distribution, ME & A



Aloysius Fernandes President, IT Volume, Africa



B Ramkumar President, IT Value Added Distribution, ME & A



Jim Mathew Sr. Vice President, Telco Distribution, Africa



Serkan Celik, Chief Executive Officer, Arena, Turkey



S Chidambaram Sr. Vice President, Supply Chain Management, MEACIS



Sriram Ganeshan Director & Chief Financial Officer, ME & A



S Sethuraman Sr. Vice President, Support Services / Ensure Services, ME & A

26 ***REDINGTON**

SAFE HARBOR

This presentation contains "forward looking statements" including, but without limitation, statements relating to the implementation of strategic initiatives, and other statements relating to Redington India Limited's future business developments and economic performance.

While these forward looking statements indicate our assessment and future expectations concerning the development of our business, a number of risks, uncertainties and other unknown factors could cause actual developments and results to differ materially from our expectations.

These factors include, but are not limited to, general market, macro-economic, governmental and regulatory trends, movements in currency exchange and interest rates, competitive pressures, technological developments, changes in the financial conditions of third parties dealing with us, legislative developments, and other key factors that could affect our business and financial performance.

Redington India Limited undertakes no obligation to periodically revise any forward looking statements to reflect future / likely events or circumstances.

THANK YOU

Investor Contact

M. Muthukumarasamy

Compliance Officer Redington (India) Limited SPL Guindy House, 95 Mount Road, Guindy, Chennai 600 032 https://www.redingtonindia.com

Sowmiya M

Manager – Investor Relations sowmiya.manickam@redington.co.in

CIN - L52599TN1961PLC028758